


Appendix IS-1

Tree Report



CITY OF LOS ANGELES TREE REPORT HOLLYWOOD TOYOTA 6000 HOLLYWOOD BOULEVARD LOS ANGELES, CALIFORNIA 90028

SUBMITTED TO:

W. PAUL HOGGE HINES 444 SOUTH FLOWER, SUITE 2100 LOS ANGELES, CALIFORNIA 90071

PREPARED BY:

CY CARLBERG
ASCA REGISTERED CONSULTING ARBORIST #405
ISA CERTIFIED ARBORIST #WE 0575A
ISA QUALIFIED TREE RISK ASSESSOR
CAUFC CERTIFIED URBAN FORESTER #013

Santa Monica Office 828 Fifth Street, Suite 3 Santa Monica, California 90403 Office: 310.451.4804

Sierra Madre Office

80 West Sierra Madre Boulevard, #241 Sierra Madre, California 91024 Office: 626.428.5072

TREE INVENTORY REPORT

TABLE OF CONTENTS

COVER LETTER	1
TABLE 1 – SUMMARY OF INVENTORIED TREES	2
TABLE 2 – TREE INVENTORY DATA	3
EXHIBIT A – AERIAL IMAGE OF SUBJECT PROPERTY	7
EXHIBIT B – REDUCED COPY OF TREE LOCATION EXHIBIT	8
EXHIBIT C – TREE PHOTOGRAPHS	9
HEALTH AND STRUCTURE GRADE DEFINITIONS	15
ARBORIST DISCLOSURE STATEMENT	17
RESUME	18

May 24, 2022

W. Paul Hogge Hines 444 South Flower, Suite 2100 Los Angeles, California 90071

Re: Hollywood Toyota – 6000 Hollywood Boulevard, Los Angles, California 90028 – City of Los Angeles Tree Report

Dear Mr. Hogge,

This letter addresses our office's site visit on April 15, 2022, to the property at 6000 Hollywood Boulevard in Los Angeles, California. Carlberg Associates was retained to visit the property, update and inventory all qualifying private property and City of Los Angeles rights-of-way trees, and prepare a report in accordance with the City of Los Angeles' Tree Preservation Ordinance No. 186,873 (Chapter IV, Article 6 of the Los Angeles Municipal Code) and the guidelines set forth by the City of Los Angeles Planning Department. Protected trees and shrubs as set forth in the Ordinance are coast live oak, western sycamore, Southern California black walnut, California bay laurel, Mexican elderberry and toyon with trunk diameters (measured at 4.5 feet above grade) of 4 inches or greater. The Planning Division requires that all other trees with trunk diameters greater than 8 inches are included in the inventory, as well as any off-site trees whose canopies overhang the subject property.

The table on the following pages sets forth the data for the thirty-three (33) inventoried trees: fifteen (15) are private property and eighteen (18) rights-of-way trees. *None of the private property trees are considered protected by the City of Los Angeles' Tree Preservation Ordinance No. 186,873.* By virtue of their trunk diameter size of eight inches and greater, all inventoried private property trees are considered 'significant' as defined by the City's Planning Division.

Please feel welcome to contact me at our Santa Monica office if you have any immediate questions or concerns.

Respectfully submitted,

Cy Carlberg, Registered Consulting Arborist Principal, Carlberg Associates



Santa Monica Office

828 Fifth Street, Suite 3 Santa Monica, California 90403 Office: 310.451.4804

Sierra Madre Office

80 West Sierra Madre Boulevard, #241 Sierra Madre, California 91024 Office: 626.428.5072



TABLE 1 – SUMMARY OF INVENTORIED TREES

Common Name	Botanical Name	Quantity	Protected?
Canary Island pine	Pinus canariensis	3	No
Chinese pistache	Pistacia chinensis	1	1 ROW
evergreen pear	Pyrus kawakamii	10	10 ROW
Indian laurel fig	Ficus microcarpa	3	No
Mexican fan palm	Washingtonia robusta	7	2 No, 5 ROW
pink trumpet tree	Handroanthus heptaphyllus	2	2 ROW
saucer magnolia	Magnolia x soulangeana	3	No
southern magnolia	Magnolia grandiflora	4	No
	TOTALS	33	18 ROW



TABLE 2 – TREE INVENTORY DATA

Tree #	Common Name	Botanical Name	Diameter at 4.5 feet (DBH)* in inches	Height (feet)	Canopy Spread (N/E/S/W) in feet	Health	Structure	"Protected", "ROW", or "Significant" Tree	Comments
1	Canary Island pine	Pinus canariensis	33.8	65	15/18/14/13	B-	B-	Significant	a bit sparse, MPE, EG, pruned for building clearance
2	Canary Island pine	Pinus canariensis	28.8	45	24/12/23/20	A-	B+	Significant	EG, MPE, pruned for building clearance
3	Mexican fan palm	Washingtonia robusta	BT-60'	65	7/7/7/7	В	В	No	ivy growing up trunk, some dead fronds in canopy, slight hourglass
4	saucer magnolia	Magnolia x soulangeana	9.9	20	5/4/5/4	С	C-	No	ivy overtaking tree canopy, tree still alive, sparse, topped, EG, MPE
5	southern magnolia	Magnolia grandiflora	14.5	25	8/7/10/9	C-	C-	No	topped, MPE, sparse, water stressed
6	southern magnolia	Magnolia grandiflora	12.9	22	12/10/11/11	C-	C-	No	ivy growing up trunk, sparse, MPE, topped, water stressed
7	Mexican fan palm	Washingtonia robusta	BT-45'	50	7/7/7	В	В	No	some dead fronds in canopy
8	saucer magnolia	Magnolia x soulangeana	12.4	30	10/9/17/10	В	С	No	embedded pole in trunk from base with cavity, MPE, GR, EG, topped
9	southern magnolia	Magnolia grandiflora	13.7	25	9/9/6/6	C+	С	No	topped, a bit sparse, MPE, EG
10	saucer magnolia	Magnolia x soulangeana	8.1	28	8/8/8/8	B-	С	No	topped, a bit sparse, MPE, EG



Tree #	Common Name	Botanical Name	Diameter at 4.5 feet (DBH)* in inches	Height (feet)	Canopy Spread (N/E/S/W) in feet	Health	Structure	"Protected", "ROW", or "Significant" Tree	Comments
11	southern magnolia	Magnolia grandiflora	8.4	30	13/7/12/10	B-	С	No	topped, a bit sparse, MPE, EG
12	Indian laurel fig	Ficus microcarpa	~20	25	15/15/15/15	A-	B+	Significant	no access, diameter estimated at 3 feet below codoms
13	Indian laurel fig	Ficus microcarpa	~20	25	15/15/15/15	A-	B+	Significant	no access, diameter estimated at 3 feet below codoms
14	Indian laurel fig	Ficus microcarpa	~20	25	15/15/15/15	A-	B+	Significant	no access, diameter estimated at 3 feet below codoms
15	Canary Island pine	Pinus canariensis	20.7	45	23/19/20/20	A-	B+	Significant	MPE, minor dieback, slight lean north
ST16	pink trumpet tree	Handroanthus heptaphyllus	2.3	15	2/4/5/5	B-	B-	ROW	trunk leans south, consider re- staking
ST17	evergreen pear	Pyrus kawakamii	9.5	22	8/9/13/12	В	В	ROW	MPE, EG, SS, minor dieback
ST18	evergreen pear	Pyrus kawakamii	3.2	15	5/8/6/8/	В	C-	ROW	not well rooted, water stressed
ST19	evergreen pear	Pyrus kawakamii	9.7	22	8/11/11/12	В	В	ROW	trunk leans southwest, MPE
ST20	pink trumpet tree	Handroanthus heptaphyllus	2.4	15	3/5/4/5/	В	С	ROW	trunk leans north, a bit sparse, some decay at base
ST21	evergreen pear	Pyrus kawakamii	9.4	22	10/6/12/12	В	В	ROW	MPE, HOB, EG
ST22	evergreen pear	Pyrus kawakamii	13.1	25	13/16/15/17	B+	В	ROW	mechanical damage on street side, MPE, HOB, EG
ST23	evergreen pear	Pyrus kawakamii	12.1	25	10/13/14/11	B+	В	ROW	trunk leans southeast, mechanical damage on sidewalk side, MPE, EG, HOB
ST24	evergreen pear	Pyrus kawakamii	9.6	22	7/6/13/14	B+	В	ROW	mechanical damage on street side, MPE, HOB, EG



Tree #	Common Name	Botanical Name	Diameter at 4.5 feet (DBH)* in inches	Height (feet)	Canopy Spread (N/E/S/W) in feet	Health	Structure	"Protected", "ROW", or "Significant" Tree	Comments
ST25	evergreen pear	Pyrus kawakamii	7.8	20	11/12/9/8	В	В	ROW	SS, MPE, EG
ST26	evergreen pear	Pyrus kawakamii	10.7	22	7/10/12/16	В	В	ROW	SS, MPE, EG
ST27	evergreen pear	Pyrus kawakamii	8.9	20	6/7/12/10	В	В	ROW	unbalanced to southwest, SS, EG, MPE
ST28	Mexican fan palm	Washingtonia robusta	BT-60'	65	6/6/6/6	В	В	ROW	mechanical damage on street side
ST29	Mexican fan palm	Washingtonia robusta	BT-60'	65	6/6/6/6	В	В	ROW	spiked, some dead fronds, needs water
ST30	Chinese pistache	Pistacia chinensis	3	10	4/5/5/7	В	В	ROW	volunteer palms growing at base
ST31	Mexican fan palm	Washingtonia robusta	BT-60'	65	6/6/6/6	В	В	ROW	spiked, some dead fronds, needs water
ST32	Mexican fan palm	Washingtonia robusta	BT-60'	65	6/6/6/6	В	В	ROW	spiked, some dead fronds, needs water
ST33	Mexican fan palm	Washingtonia robusta	BT-60'	65	6/6/6/6	В	В	ROW	spiked, some dead fronds, needs water

ACRONYMS

DBH – Diameter at breast height. A forestry term used to describe a tree's trunk diameter measured at 4.5 feet above grade. Often used as a representation of tree height.

HOB – History of breakage

MBA – Multiple branch attachments

MPE – Multiple pruning events

ROW – Right of Way tree





ST – Street tree

SS – stump sprout

BT – Brown trunk (height)

COD - Column of decay

PM – Powdery mildew

EG – Epicormic growth

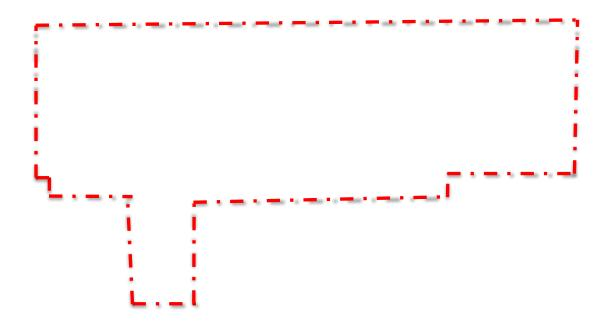


EXHIBIT A – AERIAL IMAGE OF SUBJECT PROPERTY (BORDERED IN RED – Source: Google Maps)



Not to Scale



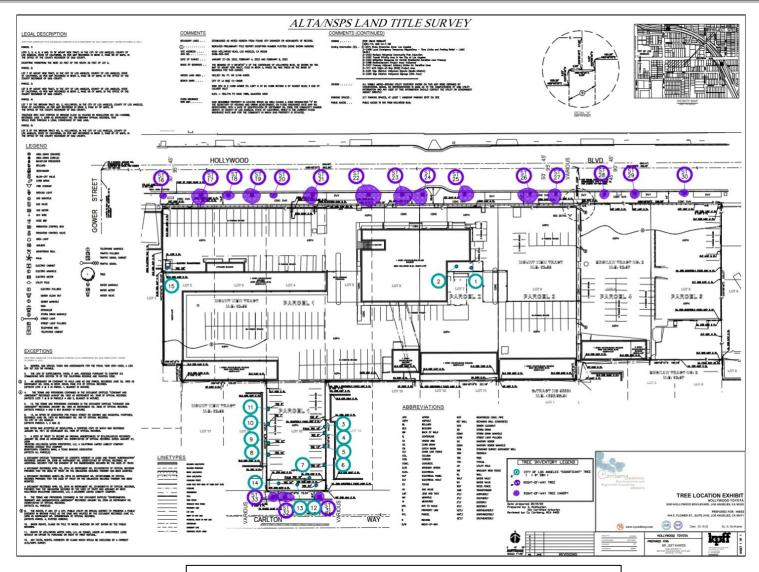


EXHIBIT B – REDUCED COPY OF TREE LOCATION EXHIBIT (NOT TO SCALE)






EXHIBIT C - TREE PHOTOGRAPHS



Trees 1(L) & 2(R)



Tree 7



Trees 3-6 (L-R)



Trees 8-10 (L-R)

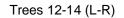



Carlberg_{ASSOCIATES}





Tree 11





Tree 15



Tree ST16




Carlberg_{ASSOCIATES}



Tree ST17



Tree ST19



Tree ST18



Tree ST20



Carlberg_{associates}



Tree ST21



Tree ST23



Tree ST22



Tree ST24



Carlberg_{ASSOCIATES}



Tree ST25



Tree ST27



Tree ST26



Trees ST28(L) & ST29(R)



Carlberg ASSOCIATES



Tree ST30



Trees ST31-ST33 (R-L)



HEALTH AND STRUCTURE GRADE DEFINITIONS

Health and structure ratings of the trees are based on the archetype tree of the same species through a subjective evaluation of its physiological health, aesthetic quality, and structural integrity.

Overall physiological condition (health) and structural condition were rated A-F:

Health

- A. Outstanding Exceptional trees of good growth form and vigor for their age class; exhibiting very good to excellent health as evidenced by normal to exceptional shoot growth during current season, good bud development and leaf color, lack of leaf, twig or branch dieback throughout the crown, and the absence of decay, bleeding, or cankers. Common leaf and/or twig pests may be noted at very minor levels.
- B. Above average Good to very good trees that exhibit minor necrotic or physiological symptoms of stress and/or disease; shoot growth is less than reasonably expected, leaf color is less than optimal in some areas, the crown may be thinning, minor levels of leaf, twig, and branch dieback may be present, and minor areas of decay, bleeding, or cankers may be manifesting. Minor amounts of epicormic growth may be present. Minor amounts of fire damage or mechanical damage may be present. Still healthy, but with moderately diminished vigor and vitality. No significant decline noted.
- C. Average Average, moderately good trees whose growth habit and physiological or fire-induced symptoms indicate an equal chance to either decline or continue with good health into the near future. Most of these trees exhibit moderate to significant small deadwood in outer crown areas, decreased shoot growth and diminished leaf color and mass. Some stem and branch dieback is usually present and epicormic growth may be moderate to extensive. Cavities, pockets of decay, relatively significant fire damage, bark exfoliation, or cracks may be present. Moderate to significant amounts of insect or disease symptoms may be present; the tree may be shaded or crowded in such a way that it is expected to negatively impact the lifespan of the tree. Tree may be in early decline.
- D. Below Average/Poor trees whose growth habit and physiological or fire-induced symptoms indicate significant, irreversible decline. Most of these trees exhibit significant dieback of wood in the crown, possibly accompanied by significant epicormic sprouting. Shoot growth and leaf color and mass is either significantly diminished or nonexistent throughout the crown. Cavities, pockets of decay, significant fire damage, bark exfoliation, and/or cracks may be present. Significant amounts of insect or disease symptoms may be present; the tree may be shaded or crowded in such a way that it has negatively impacted the lifespan of the tree. Tree appears to be in irreversible decline.
- F. Dead or in spiral of decline this tree exhibits very little to no signs of life.

Structure

A. Outstanding – Trees with outstanding structure for their species exhibit trunk and branch arrangement and orientation that result in a sturdy form or architecture that resists failure under normal circumstances. The spacing, orientation, and size of the branches relative to the trunk are quintessential for the species and free from defects. No outward sign of decay or pathological disease is present. Some trees exhibit naturally inherent branching defects, like multiple, narrow points of attachment from one point on the trunk, which would preclude them from achieving an "A" grade.





- B. Above average Trees with good to very good structure for their species. They exhibit trunk and branch arrangement and orientation that result in a relatively sturdy form or architecture that resists failure under normal circumstances, but may have some mechanical damage, over-pruning, or other minor structural defects. The spacing, orientation, and size of the branches relative to the trunk are still in the normal range for the species, but they exhibit a minor degree of defects. Minor, sub-critical levels of decay or pathological disease may be present, but the degree of damage is not yet structurally significant. Trees that exhibit naturally inherent branching defects, like multiple, narrow points of attachment from one point on the trunk, would generally fall in to this category. A small percentage of the canopy may be shaded or crowded, but not in such a way that it is expected to negatively impact the structural integrity or lifespan of the tree.
- C. Average Trees with moderately good structure for their species, but with obvious defects. They exhibit trunk and branch arrangement and orientation that result in a less than sturdy form or architecture, which reduces their resistance to failure under normal circumstances. Moderate levels of mechanical damage, over-pruning, or other structural defects may be present. The spacing, orientation, and size of some of the branches relative to the trunk are not in the normal range for the species. Moderate to significant levels of decay or pathological disease may be present that increase the likelihood of structural instability. Influences such as an excessive trunk lean, slope erosion, root pruning, or other growth-inhibiting factors may be present. A moderate to significant percentage of the canopy may be shaded or crowded in such a way that it is expected to negatively impact the structural integrity or lifespan of the tree. Risk of full or partial failure in the near future appears to be moderately elevated.
- D. Well Below Average/Poor Trees poor structure for their species and with obvious defects. They exhibit trunk and branch arrangement and orientation that result in a significantly less than sturdy form or architecture, significantly reducing their resistance to failure under normal circumstances. Significant levels of mechanical damage, over-pruning, or other structural defects may be present. The spacing, orientation, and size of many of the branches relative to the trunk are not in the normal range for the species. Significant levels of decay or pathological disease may be present that increase the likelihood of structural instability. Influences such as an excessive trunk lean, slope erosion, root pruning, or other growth-inhibiting factors may be present. A significant percentage of the canopy may be shaded or crowded in such a way that it is expected to negatively impact the structural integrity or lifespan of the tree. Risk of full or partial failure in the near future appears to be advanced.
- F. Severely Compromised trees with very poor structure and numerous or severe defects due to growing conditions, historical or recent pruning, mechanical damage, history of limb or trunk failures, advanced and irreparable decay, disease, or severe fire damage. Trees with this rating are in severe, irreparable decline, or are barely alive. Risk of full or partial failures in the near future may be severe.



ARBORIST DISCLOSURE STATEMENT

Arborists are tree specialists who use their education, knowledge, training and experience to examine trees, recommend measures to enhance the beauty and health of trees, and attempt to reduce the risk of living near trees. Clients may choose to accept or disregard the recommendations of the arborist, or to seek additional advice.

Arborists cannot detect every condition that could possibly lead to the structural failure of a tree. Trees are living organisms that fail in ways we do not fully understand. Conditions are often hidden within trees and below ground. Arborists cannot guarantee that a tree will be healthy or safe under all circumstances, or for a specified period of time. Likewise, remedial treatments, like any medicine, cannot be guaranteed.

Treatment, pruning and removal of trees may involve considerations beyond the scope of the arborist's services such as property boundaries, property ownership, site lines, disputes between neighbors, and other issues. Arborists cannot take such considerations into account unless complete and accurate information is disclosed to the arborist. An arborist should then be expected to reasonably rely upon the completeness and accuracy of the information provided.

Trees contribute greatly to our enjoyment and appreciation of life. Nonetheless, they are subject to the laws of gravity and physiological decline. Therefore, neither arborists nor tree owners can be reasonably expected to warrant unfailing predictability or elimination of risk.

Trees can be managed, but they cannot be controlled. To live near trees is to accept some degree of risk. The only way to eliminate all risk associated with trees is to eliminate all trees.

Risk assessments were neither requested nor performed on any of the trees for this project.





CY CARLBERG CARLBERG ASSOCIATES

828 Fifth Street, Suite 3 • Santa Monica • California • 90403 cy@cycarlberg.com • o: 310.451.4804 • www.cycarlberg.com

Education B.S., Landscape Architecture, California State Polytechnic University, Pomona, 1985

Graduate, Arboricultural Consulting Academy, American Society of Consulting Arborists, Chicago, Illinois,

February 2002

Graduate, Municipal Forestry Institute, Lied, Nebraska, 2012

Experience Consulting Arborist, Carlberg Associates, 1998-present

Manager of Grounds Services, California Institute of Technology, Pasadena, 1992-1998

Director of Grounds, Scripps College, Claremont, 1988-1992

<u>Certificates</u> Certified Arborist (#WE-0575A), International Society of Arboriculture, 1990

Registered Consulting Arborist (#405), American Society of Consulting Arborists, 2002

Certified Urban Forester (#013), California Urban Forests Council, 2004 Qualified Tree Risk Assessor, International Society of Arboriculture, 2011

AREAS OF EXPERTISE

Ms. Carlberg is experienced in the following areas of tree management and preservation:

- · Tree health and risk assessment
- Master Planning
- · Historic landscape assessments, preservation plans, reports
- Tree inventories and reports to satisfy jurisdictional requirements
- Expert Testimony
- Post-fire assessment, valuation, and mitigation for trees and native plant communities
- Value assessments for native and non-native trees
- Pest and disease identification
- Guidelines for oak preservation
- Selection of appropriate tree species
- Planting, pruning, and maintenance specifications
- Tree and landscape resource mapping GPS, GIS, and AutoCAD
- Planning Commission, City Council, and community meetings representation

PREVIOUS CONSULTING EXPERIENCE

Ms. Carlberg has overseen residential and commercial construction projects to prevent damage to protected and specimen trees. She has thirty-five years of experience in arboriculture and horticulture and has performed tree health evaluation, value and risk assessment, and expert testimony for private clients, government agencies, cities, school districts, and colleges. Representative clients include:

The Huntington Library and Botanical Gardens
The Los Angeles Zoo and Botanical Gardens
The Rose Bowl and Brookside Golf Course, Pasadena

Walt Disney Concert Hall and Gardens

The Art Center College of Design, Pasadena

Pepperdine University Loyola Marymount University

The Claremont Colleges (Pomona, Scripps, CMC, Harvey Mudd, Claremont Graduate University, Pitzer, Claremont University Center)

Quinn, Emanuel, Urquhart and Sullivan (attorneys at law)

Getty Trust – Eames House Historic Resources Group The City of Claremont
The City of Beverly Hills
The City of Pasadena
The City of Los Angeles
The City of Santa Monica

Santa Monica/Malibu Unified School District

San Diego Gas & Electric

Los Angeles Department of Water and Power Rancho Santa Ana Botanic Garden, Claremont Latham & Watkins, LLP (attorneys at law)

Architectural Resources Group AHBE Landscape Architects

Moule and Polyzoides, Architects and Urbanists

AFFILIATIONS

Ms. Carlberg serves with the following national, state, and community professional organizations:

- California Urban Forests Council, Board Member, 1995-2006
- Street Tree Seminar, Past President, 2000-present
- American Society of Consulting Arborists Academy, Faculty Member, 2003-2005; 2014
- American Society of Consulting Arborists, Board of Directors, 2013-2015
- Member, Los Angeles Oak Woodland Habitat Conservation Strategic Alliance, 2010-present

