# APPENDIX A-3 TREE SURVEY REPORT

## Tree Survey Report

## Roseland Creek Community Park SANTA ROSA, SONOMA COUNTY, CALIFORNIA

#### **Prepared For:**

David J. Powers & Associates 1871 The Alameda, Suite 200 San Jose, CA 95126

Contact: Mike Campbell mcampbell@davidjpowers.com

#### **Prepared By:**

WRA, Inc. 2169-G East Francisco Boulevard San Rafael, California 94901

Contacts: Doug Spicher, Principal spicher@wra-ca.com

Scott Yarger, ISA-Certified Arborist #WE-9300A yarger@wra-ca.com


Date: March 2019

WRA Project No: 26067









#### **TABLE OF CONTENTS**

1.0 INTRODUCTION	2
1.1 Study Area Description	2
1.2 Regulatory Background	2
2.0 METHODS	
2.1 Tree Inventory	3
2.2 Tree Assessment	4
2.3 Tree Impact Assessment	4
3.0 RESULTS	
3.1 Tree Inventory	
3.2 Tree Assessment	5
3.3 Tree Impact Assessment	5
4.0 SUMMARY AND RECOMMENDATIONS	6
5.0 REFERENCES	9
LIST OF TABLES	
Table 1. Rating Narratives for Tree Assessment	4
Table 2. Heritage Tree Assessment Results Summary	5

#### **APPENDICES**

Appendix A – Tree Survey Table Appendix B – Tree Survey Map Appendix C – Representative Photographs

#### 1.0 INTRODUCTION

On July 3, and July 12, 2018, WRA, Inc. (WRA) conducted an arborist survey at the site of the proposed Roseland Creek Community Park (Study Area), located southeast of the intersection of Hughes Avenue and Burbank Avenue (APN #'s: 125-331-001, 125-252-002, 125-252-003, and 125-252-004) in the southwest quadrant of the City of Santa Rosa, Sonoma County, California. The survey was conducted by ISA-Certified Arborists, Scott Yarger (ISA #WE-9300A) and Gavin Albertoli (ISA #WE-12027A), for the purpose of identifying and documenting the presence of "heritage trees" as defined by Chapter 17-24, "Trees" of the Santa Rosa City Code (Tree Ordinance) within and directly adjacent to proposed project improvements within the Study Area.

GPS locations for all the protected trees surveyed within the Study Area and information regarding the species, size in diameter at breast height (DBH; as measured 4.5 feet above grade), estimated crown radius, estimated height, and health, condition, and structure ratings were collected and are included in this report. A table with all the relevant information pertaining to surveyed trees is provided in Appendix A. A tree survey location map is provided in Appendix B. Representative photographs are provided in Appendix C.

#### 1.1 Study Area Description

The site of the proposed Roseland Creek Community Park is approximately 19.49 acres, and is composed of four separate parcels across from Roseland Creek Elementary School, on Burbank Avenue in the southwest quadrant of the City of Santa Rosa. Three of the four parcels have been previously developed to some degree and contain occupied or abandoned structures, but the majority of the land remains undeveloped and is composed of open non-native annual grassland, riparian woodland abutting Roseland Creek, and valley oak (*Quercus lobata*) woodland. The two northernmost parcels are currently accessible and in use by the public, as evidenced by numerous social trails crossing the site. The Study Area is bisected by Roseland Creek, an intermittent United States Geological Survey (USGS) "blue-line" stream, which flows through the Study Area in a westerly direction. The Study Area is focused and delineated based on georeferenced AutoCAD data of proposed park improvements buffered by 15 feet on all sides.

The City has prepared a preliminary conceptual site plan for park improvements which include: a public gathering area, restrooms, shaded pavilion, nature center, sport courts, picnic areas, an open turf/multi-use field, parking lot, and a network of universally accessible trails which would potentially include two footbridges across Roseland Creek where existing, old footbridges currently cross the creek.

#### 1.2 Regulatory Background

#### City of Santa Rosa Tree Ordinance

The City of Santa Rosa recognizes the aesthetic, environmental, and economic benefits mature trees provide to the citizens of the City. Chapter 17-24, "Trees" of the Santa Rosa City Code (Tree Ordinance) regulates the protection of certain trees on public and private properties within the City limits. The Tree Ordinance defines a "heritage tree" as:

valley oak (Quercus lobata), blue oak (Q. douglasii), or buckeye (Aesculus californica) 19 inches circumference at breast height (measured at 4.5 feet above ground; or 6 inches diameter at breast height [DBH]) or greater;

- Pacific madrone (*Arbutus menziesii*) 38 inches circumference (12 inches DBH) or greater;
- coast live oak (*Quercus agrifolia*), black oak (*Q. kelloggii*), Oregon oak (*Q. garryana*), canyon live oak (*Q. chrysolepis*), interior live oak (*Q. wislizenii*), red alder (*Alnus rubra* [*A. oregona*]), or white alder (*A. rhombifolia*) 57 inches circumference (18 inches DBH) or greater; or
- Coast redwood (Sequoia sempervirens), California bay (Umbellularia californica), Douglas fir (Pseudotsuga menziesii), or big-leaf maple (Acer macrophyllum) 75 inches circumference (24 inches DBH) or greater.

A Tree Permit is generally required for the removal, alteration or relocation of any "heritage tree", "protected tree" (i.e. any tree, including a heritage tree, designated to be preserved on an approved development plan or as a condition of approval of a tentative map, a tentative parcel map, or other development approval issued by the City), or "street tree" (i.e. any tree having a single trunk circumference greater than 6.25 inches or a diameter greater than 2 inches, a height of more than six feet, and one half or more of its trunk is within a public right of way or within 5 feet of the paved portion of a City street or a public sidewalk), except as exempted in Section 17-24.030 of the Tree Ordinance. Several non-native species including acacia, silver maple, ailanthus, hawthorn, fruitless mulberry, privet, Pyracantha, Monterey pine, Monterey cypress, and fruit and nut trees (except walnut) are exempt from the provisions of the ordinance. Trees, other than heritage trees, situated within City owned parks and other City owned or controlled places when altered, removed, or relocated by City employees or by contractors retained by the City are also exempt.

#### 2.0 METHODS

On July 3, and July 12, 2018 the Study Area was traversed on foot to inventory all heritage trees as defined per the City of Santa Rosa Tree Ordinance. WRA's ISA-Certified Arborists surveyed the area and recorded relevant tree information for each surveyed tree including species, DBH, estimated crown radius, estimated height, and health, condition and structure ratings.

#### 2.1 Tree Inventory

Locations of heritage trees within or directly adjacent and overhanging into the survey area were recorded using a handheld GPS unit with sub-meter accuracy. Each heritage tree was given an aluminum tree tag with unique identification number. However, in many cases, prolific poison oak (*Toxicodendron diversilobum*) vines on tree trunks prevented tagging trees. In this case, the tree was given a unique, sequential identification number but the tree was not tagged. Trees that were not tagged show "No tag" in the comment column of the tree survey table (Appendix A).

Diameter at Breast Height was calculated for surveyed trees by measuring the trunk diameter at 4.5 ft. above grade. DBH for multi-trunked trees was calculated by measuring each individual trunk and calculating the sum total of trunk diameters. In cases where multi-trunked trees had more than five main trunks, only the five largest trunks were measured. In cases where an irregular buttress or bulge occurred at two feet above ground or DBH, measurements were taken above or below the irregular feature in order to best represent the size of the tree. In cases where prolific poison oak prevented access to the trunk of the tree, DBH was estimated.

#### 2.2 Tree Assessment

General notes on the condition of trees were taken, including health, structure, and overall condition. Assessment of the health, structure, and overall condition of each tree was conducted according to the narratives listed in Table 1.

Table 1. Rating Narratives for Tree Assessment

Health	
Good	Tree is free from symptoms of disease and stress.
Fair	Tree shows some symptoms of disease or stress including twig and small branch dieback, evidence of fungal / parasitic infection, thinning of crown, or poor leaf color.
Poor	Tree shows symptoms of severe decline.
Structure	
Good	Tree is free from major structural defects.
Fair	Tree shows some structural defects in branches but overall structure is stable.
Poor	Tree shows structural failure of a major branch or co-dominant trunk.
General C	Condition
Good	Tree shows condition of foliage, bark, and overall structure characteristic of the species and lacking obvious defect, or disease.
Fair	Tree shows condition of foliage, bark, and overall structure characteristic of the species with some evidence of stress, defect, or disease.
Poor	Tree shows condition of foliage, bark, and overall structure uncharacteristic of the species with obvious evidence of stress, defect, or disease.

#### 2.3 Tree Impact Assessment

Potential impacts to heritage trees were analyzed in GIS. The most recent proposed Project footprints (Design Workshop 2018) were overlaid on tree survey data to determine which trees will potentially be impacted by removal or potential root or branch pruning (Appendix B). Any tree directly in the pathway of proposed new trails or other park improvements was considered to be a potential removal impact. Trees within the 15 foot buffer from proposed park improvements were considered to be a potential root or branch pruning impact. Trees outside of the buffer areas which overhang the buffer area were also considered to be a potential root or branch pruning impact, although less likely. Potential tree impacts that may require a permit from the City of Santa Rosa include removal or encroachment into the dripline of any heritage tree. The results of the impacts analysis is provided below and shown in Appendix A.

#### 3.0 RESULTS

#### 3.1 Tree Inventory

A total of 355 trees, all of which are heritage trees, were identified within the Study Area. A complete list of all trees surveyed is presented in Appendix A. The GPS locations of surveyed trees are shown in Appendix B. Heritage trees present within the Study Area were predominantly valley oak (*Quercus lobata*), but also include coast live oak (*Quercus agrifolia*), California buckeye (*Aesculus californica*), and coast redwood (*Sequoia sempervirens*). The heritage trees range in size from 6 inches to 111 inches in diameter (measured at 4.5 feet above ground). The largest tree surveyed was a 111.0-inch multi-trunk valley oak (tree #28). The largest single-trunk tree surveyed was a 61.5-inch valley oak (tree #113). Approximate canopy radii averaged from 2 to 60 feet. Approximate height ranged from 10 to 68 feet.

#### 3.2 Tree Assessment

The overall condition, health, and structure of trees inventoried during this assessment ranged from poor to good, with most trees ranking fair in health, structure, and general condition. A total of 220 of the trees surveyed within the Study Area ranked fair in general condition with most trees displaying little to no signs of maladies or decline in vigor. Seventy-four (74) percent of the trees ranked fair in health with the remaining 26 percent ranking good, further indicating the large quantity of visibly healthy trees surveyed within the Study Area. The majority of trees surveyed ranked fair in structure with 2 trees (tree #305 and tree #247) being ranked poor due to having a poor growth form with excessive lean. The species composition of trees surveyed was dominated by valley oak at 98 percent of total trees surveyed. Many of the valley oaks in the northern portion of the Study Area surveyed occurred within a crowded environment promoting vertical growth and inhibiting good lateral structure formation. Trees displaying signs of suppression were noted on the tree survey table (Appendix A). Table 2 below summarizes the assessment results for all heritage trees surveyed.

Table 2. Heritage Tree Assessment Results Summary

Criteria Assessed/Rating	Condition	Health	Structure
Good	134 (38%)	92 (26%)	59 (16%)
Fair	220 (62%)	263 (74%)	294 (83%)
Poor	1 (< 1%)	0 (0%)	2 (1%)

#### 3.3 Tree Impact Assessment

The Project has been designed to avoid impacts to heritage trees through a variety of measures including siting trails and project improvements away from significant heritage trees, and use of elevated boardwalk structures to avoid compaction within adjacent tree root zones. However, a total of four heritage trees have been identified as unavoidably needing to be removed to accommodate the proposed project plans, i.e. they are directly in-line with trail alignments and/or paved surfaces. Heritage trees which will potentially be removed are all valley oak ranging in size from 9 inches to 18.1 inches DBH. In addition, a total of 18 heritage trees may require pruning as they are located directly adjacent to planned improvements including trail alignments or paved surfaces. Potential impacts to the canopy or root system could include damage to branches or trunk during construction, ripping or tearing roots during subgrade excavation, or smothering

roots due to soil compaction or grade fills. These types of injuries can lead to reduced tree vigor, increased susceptibility to pathogens or pests, or in severe cases eventual tree decline or death. Potential permit, mitigation, and tree protection requirements as required by the Tree Ordinance are provided below.

#### 4.0 SUMMARY AND RECOMMENDATIONS

A tree removal permit will be required for any alteration, removal, or relocation of heritage trees. The City of Santa Rosa may require replacement plantings as a condition of approval in order to mitigate for the loss of functions provided by trees to be removed including shade, erosion control, groundwater replenishment, visual screening, and wildlife habitat. Replacement trees, if required, shall be planted in accordance with the following criteria from the Tree Ordinance:

- For each 6 inches or fraction thereof of the diameter of a tree which was approved for removal, two trees of the same genus and species as the removed tree (or another species, if approved by the City), each of a minimum 15-gallon container size, shall be planted on the project site, provided however, that an increased number of smaller size trees of the same genus and species may be planted if approved by the City, or a fewer number of such trees of a larger size if approved by the City.
- If the development site is inadequate in size to accommodate the replacement trees, the
  trees shall be planted on public property with the approval of the Director of the City's
  Recreation and Parks Department. Upon the request of the developer and the approval
  of the Director, the City may accept an in-lieu payment of \$100.00 per 15-gallon
  replacement tree on condition that all such payments shall be used for tree-related
  educational projects and/or planting programs of the City.

As described above, the Project will potentially remove four heritage trees. Under the Tree Ordinance, trees, other than heritage trees, situated within City owned parks and other Cityowned or controlled places do not require a tree removal permit when altered, removed, or relocated by City employees or by contractors retained by the City. Since the Project proponent is the City of Santa Rosa, and the Project is located either on City-owned property, or areas where the City will obtain an easement, it is assumed that four heritage trees would require a tree removal permit.

Assuming only heritage trees will require a permit, the four heritage trees within the Study Area have a combined DBH of 58 inches which could potentially require 10 replacement trees following the criteria outlined above. Actual permit and mitigation requirements will be dependent on actual total of trees needing to be removed, and ultimately determined by the City.

In addition to the heritage trees anticipated to be removed, the Project will include trail construction within the root zones (defined by the Tree Ordinance as the outer extent of the tree dripline, plus 10 feet) of heritage trees to be preserved. Potential impacts to the canopy or root systems of trees selected for preservation could include damage to branches or trunk during construction, ripping or tearing roots during subgrade excavation, or smothering roots due to soil compaction or grade fills. These types of injuries can lead to reduced tree vigor, increased susceptibility to pathogens or pests, or in severe cases eventual tree decline or death. As described above, the

Project has been designed to avoid direct and indirect impacts to heritage trees. In order to avoid and minimize any further damage to existing trees the following measures are recommended during the Project construction where construction activities overlap with heritage tree root zones:

- A Tree Protection Zone (TPZ) equal to the dripline radius plus 10 feet shall be the standard TPZ for heritage trees selected for preservation in which ground disturbance shall be limited to the maximum extent feasible.
- Where possible, temporary protective fencing shall be installed around the TPZ of each tree designated for preservation prior to commencement of any construction activity conducted within 25' of the TPZ, of a tree designated for preservation.
- Many existing trees in the Project Area selected for preservation are situated too close to project improvements (e.g. trail alignments), where fencing around the TPZ is infeasible. In those cases, high visibility temporary fencing shall be wrapped around the tree trunk to signify the tree is to be saved and to alert machine operators to avoid damaging the tree. Extreme caution shall be taken to avoid mechanical injury to tree trunks, scaffold branches and root flares. As soon as required work is complete within the TPZ, temporary protective fencing shall be installed around the TPZ and shall remain in place as long as ground disturbance activities are taking place.
- The fence shall consist of highly visible material (e.g. orange safety fencing) to prevent inadvertent encroachment by heavy machinery. Heavy equipment use, excavation, fill, grading, trenching, drainage changes or other soil disturbance shall be limited within the TPZ. Material storage, vehicle parking, and trash disposal shall not occur within the TPZ.
- Grading and soil compacting shall be restricted within the TPZ to the maximum extent feasible. If any significant roots (2 inch diameter or greater) are uncovered within the TPZ they shall be kept moist at all times with use of damp burlap fabric, and buried as soon as feasible.
- Grading and/or trail construction within the TPZ of heritage trees shall be monitored periodically by a Certified Arborist. All necessary tree work should be performed by an ISA-Certified Arborist or comparable tree specialist. Improper pruning can be harmful to health and structure of trees. No tree pruning will be permitted unless approved by a Certified Arborist. Any pruning of existing trees shall be performed by a licensed tree care professional and shall comply with the ANSI A300 standards and International Society of Arboriculture (ISA) Best Management Practices for Tree Pruning. All tree pruning tools must be cleaned prior to and after use. All branches being removed shall be cut to, but not beyond, the branch collar. All pruning shall be done in a way that maintains the balance and structure of the tree.
- Site drainage should be designed to create positive drainage away from the trunk of preserved trees, and to prevent ponding within the TPZ. Supplemental irrigation of 1 to 2 inches monthly, may be necessary within the TPZ of preserved trees during construction within the dry season.

The following relevant tree protection measures during construction may be required as a condition of approval, as excerpted from Section 17-24.050 of the Tree Ordinance:


(1) Before the start of any clearing, excavation, construction or other work on the site, every protected tree shall be securely fenced off at the "protected perimeter," which shall be either the root zone or other limit as may be established by the City. Such fences shall

- remain continuously in place for the duration of all work undertaken in connection with the development. The area so fenced off shall not be used as a storage area or altered or disturbed except as may be permitted under this subsection.
- (2) If the proposed development, including any site work for the development, will encroach upon the protected perimeter of a protected tree, special measures shall be utilized, as approved by the Director or the Planning Commission, to allow the roots to obtain oxygen, water, and nutrients as needed. Any excavation, cutting, filling, or compaction of the existing ground surface within the protected perimeter, if authorized at all by the Director, shall be minimized and subject to such conditions as may be imposed by the Director. No significant change in existing ground level shall be made within the drip line of a protected tree. No burning or use of equipment with an open flame shall occur near or within the protected perimeter. All brush, earth and other debris shall be removed in a manner which prevents injury to the protected tree.
- (3) No oil, gas, chemicals or other substances that may be harmful to trees shall be stored or dumped within the protected perimeter of any protected tree, or at any other location on the site from which such substances might enter the perimeter of a protected tree. No construction materials shall be stored within the protected perimeter of a protected tree.
- (4) Underground trenching for utilities shall avoid major support and absorbing tree roots of protected trees. If avoidance is impractical, tunnels shall be made below the roots. Trenches shall be consolidated to service as many units as possible. Trenching within the drip line of protected trees shall be avoided to the greatest extent possible and shall only be done under the on-site directions of a Certified Arborist.
- (5) No concrete or asphalt paving shall be placed over the root zones of protected trees [selected for preservation]. No artificial irrigation shall occur within the root zone of oaks.
- (6) No compaction of the soil within the root zone of protected trees [selected for preservation] shall occur.

Additional measures may be required as a conditions of approval, as outlined in Section 17-24.050 of the Tree Ordinance.


#### 5.0 REFERENCES

- Baldwin, B.G., D.H. Goldman, D.J. Keil, R. Patterson, T.J. Rosatti, and D.H. Wilken (eds.). 2012. The Jepson Manual: Vascular Plants of California, second edition. University of California Press, Berkeley, California.
- Design Workshop. 2018. Master Plan, Roseland Creek Community Park, City of Santa Rosa. August 28.
- Google Earth. 2018. Aerial Photography 1993-2016.
- Hatch, C. R. 2007. Trees of the California Landscape: A Photographic Manual of Native and Ornamental Trees. University of California Press, Berkeley, CA.
- Jepson Flora Project (eds.). 2018. Jepson eFlora. Online at: http://ucjeps.berkeley.edu/IJM.html. Accessed July 2018.
- [Santa Rosa] City of Santa Rosa. 1990. Chapter 17-24, "Trees" (Tree Ordinance) of the Santa Rosa Municipal Code. Available online at: http://qcode.us/codes/santarosa/.



APPENDIX A

TREE SURVEY TABLE





							1						T				ENVIRONMENTAL CONSULTANTS
<b>T</b> 15			Multi-	DD11 4	DDII 0	2011.0	DD11 4	DD11 5	Total DBH		<b>.</b>	Dripline	Height	0 ""			
Tag ID	Species	Common Name	stem		DBH_2 [				(inches)	Ordinance Status	Potential Impact	(feet)			Health	Structure	
1	Quercus agrifolia	coast live oak	Yes	19.1	19.9	0.0	0.0	0.0	39.0	Heritage Tree	No Impact	30	45	Good	Good	Fair	Codominant trunk.
2	Sequoia sempervirens	redwood	No	26.0	0.0	0.0	0.0	0.0	26.0	Heritage Tree	No Impact	15	50	Good	Good	Good	Minandaandiahaal
3	Quercus lobata	Valley oak	No	43.1	0.0	0.0	0.0	0.0	43.1	Heritage Tree	No Impact	50	60	Good	Fair	Good	Minor decay/dieback.
4	Quercus lobata	Valley oak	No	19.7 22.0	0.0	0.0	0.0	0.0	19.7 22.0	Heritage Tree	No Impact	30	45	Good	Good Good	Good Good	
5	Quercus lobata	Valley oak	No		0.0	0.0	0.0	0.0		Heritage Tree	No Impact	30	40	Good			Currenced
6 7	Quercus lobata	Valley oak	Yes No	9.8 14.3	11.0	0.0	0.0	0.0	20.8 14.3	Heritage Tree	No Impact	30 30	40 35	Good Fair	Good Good	Fair Fair	Supressed. Poor growth form; lean. Supressed.
•	Quercus lobata	Valley oak	No	20.0	0.0			0.0		Heritage Tree	No Impact	30				Fair	, ,
8	Quercus lobata	Valley oak	No	40.8	0.0	0.0	0.0	0.0	20.0 40.8	Heritage Tree	No Impact		40	Good	Good Good		Supressed.
9 10	Quercus lobata Aesculus californica	Valley oak California buckeye	Yes	40.8	0.0 3.0	0.0 3.0	0.0 2.0	1.0	13.0	Heritage Tree	No Impact	40 10	50 20	Good Fair	Fair	Good Fair	Dominant.
				18.0						Heritage Tree	No Impact		50	Fair	Fair		Minar dagay/diahagk
11	Quercus lobata	Valley oak	No	18.8	0.0	0.0	0.0	0.0	18.0	Heritage Tree	No Impact	30			Fair	Fair	Minor decay/dieback.
12	Quercus lobata	Valley oak	No		0.0	0.0	0.0	0.0	18.8	Heritage Tree	No Impact	30	45	Fair		Fair	Minor decay/dieback.
13	Quercus lobata	Valley oak	No	10.1	0.0	0.0	0.0	0.0	10.1	Heritage Tree	No Impact	8	30	Fair	Fair	Fair	Minor decay/dieback.
14	Quercus lobata	Valley oak	No	8.2	0.0	0.0	0.0	0.0	8.2	Heritage Tree	No Impact	12	20	Good	Good	Good	
15	Quercus lobata	Valley oak	No	10.0	0.0	0.0	0.0	0.0	10.0	Heritage Tree	No Impact	10	35	Good	Good	Good	
16	Quercus lobata	Valley oak	No	16.8	0.0	0.0	0.0	0.0	16.8	Heritage Tree	No Impact	25	45	Good	Good	Good	
17	Quercus lobata	Valley oak	No	10.2	0.0	0.0	0.0	0.0	10.2	Heritage Tree	No Impact	15	35	Good	Good	Good	
18	Quercus lobata	Valley oak	No	15.6	0.0	0.0	0.0	0.0	15.6	Heritage Tree	No Impact	20	35	Good	Good	Good	Current
19	Quercus lobata	Valley oak	No	10.2	0.0	0.0	0.0	0.0	10.2	Heritage Tree	No Impact	15	25	Fair	Fair	Fair	Supressed.
20	Quercus lobata	Valley oak	No	8.5 7.1	0.0	0.0	0.0	0.0	8.5	Heritage Tree	No Impact	15	25	Fair	Fair	Fair	Supressed.
21	Quercus lobata	Valley oak	No		0.0	0.0	0.0	0.0	7.1	Heritage Tree	No Impact	12	25	Fair	Fair	Fair	Supressed.
22	Quercus lobata	Valley oak	No	11.0	0.0	0.0	0.0	0.0	11.0	Heritage Tree	No Impact	14	40	Good	Good	Good	No tag. Estimated DBH. Covered in poison oak.
23	Quercus lobata	Valley oak	No	6.1	0.0	0.0	0.0	0.0	6.1	Heritage Tree	No Impact	2	10	Good	Good	Good	Company of Minary de acceleicheads
24 25	Quercus lobata	Valley oak	No No	7.0 12.5	0.0	0.0	0.0	0.0	7.0 12.5	Heritage Tree	No Impact	8 25	20 40	Fair Good	Fair Good	Fair Fair	Supressed. Minor decay/dieback.
26	Quercus lobata	Valley oak Valley oak	No	35.6	0.0	0.0	0.0	0.0	35.6	Heritage Tree Heritage Tree	No Impact No Impact	40	50	Good	Good	Good	Dominant.
27	Quercus lobata  Quercus lobata	Valley oak	No	13.0	0.0	0.0	0.0	0.0	13.0	Heritage Tree	No Impact	8	25	Fair	Fair	Fair	No tag. Estimated DBH. Covered in poison oak.
28	Quercus lobata	Valley oak	Yes	26.0	30.0	55.0	0.0	0.0	111.0	Heritage Tree	No Impact	60	65	Good	Good	Good	No tag. Estimated DBH. Covered in poison dak.
29	Quercus lobata	Valley oak	No	10.1	0.0	0.0	0.0	0.0	10.1	Heritage Tree	No Impact	15	30	Good	Good	Fair	Supressed.
30	Quercus lobata	Valley oak	No	22.0	0.0	0.0	0.0	0.0	22.0	Heritage Tree	No Impact	25	60	Good	Good	Good	Supresseu.
31	Quercus lobata	Valley oak	No	15.1	0.0	0.0	0.0	0.0	15.1	Heritage Tree	No Impact	20	30	Good	Good	Good	
32	Quercus lobata	Valley oak	No	12.6	0.0	0.0	0.0	0.0	12.6	Heritage Tree	No Impact	18	25	Fair	Good	Fair	Supressed.
33	Quercus lobata	Valley oak	No	13.2	0.0	0.0	0.0	0.0	13.2	Heritage Tree	No Impact	22	35	Good	Good	Good	oupresseu.
34	Quercus lobata	Valley oak	No	21.4	0.0	0.0	0.0	0.0	21.4	Heritage Tree	No Impact	25	40	Good	Good	Good	
35	Quercus lobata	Valley oak	No	22.0	0.0	0.0	0.0	0.0	22.0	Heritage Tree	No Impact	25	40	Good	Good	Good	
36	Quercus lobata	Valley oak	No	13.5	0.0	0.0	0.0	0.0	13.5	Heritage Tree	No Impact	15	30	Fair	Fair	Fair	
37	Quercus lobata	Valley oak	Yes	2.5	2.0	2.0		0.0	8.0	Heritage Tree	No Impact	6		Good	Good	Fair	
38	Quercus lobata	Valley oak	Yes	3.5	2.4	2.0		2.0	11.9	Heritage Tree	No Impact	8		Fair	Good	Fair	
39	Quercus lobata	Valley oak	No	26.5	0.0	0.0	0.0	0.0	26.5	Heritage Tree	No Impact	28	40	Good	Good	Good	
40	Quercus lobata	Valley oak	No	11.0	0.0	0.0	0.0	0.0	11.0	Heritage Tree	No Impact	18	25	Good	Good	Good	
41	Quercus lobata	Valley oak	No	18.1	0.0	0.0	0.0	0.0	18.1	Heritage Tree	Removal	25	25	Fair	Good	Fair	Supressed.
42	Quercus lobata	Valley oak	No	14.0	0.0	0.0	0.0	0.0	14.0	Heritage Tree	Root Zone	25	20	Fair	Fair	Fair	Poor growth form; lean. Supressed.
43	Quercus lobata	Valley oak	No	12.5	0.0	0.0		0.0	12.5	Heritage Tree	Removal	16	20	Fair	Fair	Fair	. co. g.omai ioiiii, ioaii. ouproodou.
44	Quercus lobata	Valley oak	No	30.0	0.0	0.0	0.0	0.0	30.0	Heritage Tree	No Impact	40	60	Good	Good	Good	Dominant.
45	Quercus lobata	Valley oak	Yes	30.0	15.0	0.0	0.0	0.0	45.0	Heritage Tree	No Impact	30	30	Good	Fair	Fair	
46	Quercus lobata	Valley oak	Yes	18.0	18.0	0.0	0.0	0.0	36.0	Heritage Tree	No Impact	30	35	Fair	Good	Fair	Poor growth form; lean. Supressed.
47	Quercus lobata	Valley oak	No	39.0	0.0	0.0	0.0	0.0	39.0	Heritage Tree	No Impact	38	60	Good	Good	Good	Dominant.
48	Quercus lobata	Valley oak	No	13.0	0.0	0.0	0.0	0.0	13.0	Heritage Tree	No Impact	14	18	Fair	Good	Fair	Poor growth form; lean. Supressed.
49	Quercus lobata	Valley oak	No	38.0	0.0	0.0	0.0	0.0	38.0	Heritage Tree	No Impact	35	55	Good	Good	Good	Dominant.
50	Quercus lobata	Valley oak	No	6.5	0.0	0.0		0.0		Heritage Tree	No Impact	9		Good	Good	Good	No tag. Estimated DBH. Covered in poison oak.
		J Gan	1	5.5	0.0	5.5	0.0	5.5	0.0				~			10000	I g BBi ii Gotoroa iii poloon dak.



Section   Common Name   Villey cast   Mode   Villey cast   Villey cast																		ENVIRONMENTAL CONSULTANTS
Section   Description   Process   Description   Description   Process   Description   Descri	Tog ID	Species	Common Namo	Multi-	DBU 1	прн з	מ חמם	DBH 4	DDU E	Total DBH	Ordinanaa Status	Detential Impact	Dripline (feet)	Height (fact)	Condition	Lloolth	Structure	Comment
Section States   Valley cast   No.   0.5   0.0																		Comment
Section   Conference   Confer				_														
Section   Company Content											•							
560   Outcook before   Valley calk   Verl   9.5   3.5   0.0   0.0   0.0   7.0   Heritage Tree   No Impact   4   70   Pair   Fair   Pair   Pa			,															
Section (1998)   Commission (1998)   Commiss		,									•							
Second   Country State   Valley calk   No				_								·						
Section   Communication   Co				_							•							No tag. Estimated DBH. Covered in paison oak
500   Quercus Robete   Valley oak   Ves   6.6   6.5   0.0				_														No tag. Estimated DBH. Covered in poison dak.
60   Quercus Robetts   Valley cask   No   6.5   0.0												•						
61   Quercus Robete   Valley cosk   No   100   0.0											•	·						
			•	_									_					No tag Estimated DPH Covered in poison cal
63   Quercus lobata   Valley oak   No   6.0   0.0												•						No tag. Estimated DBH. Covered in poison dak.
												•						
66   Quercus Jobata   Valley coak   No   6.0   0.0												•	-					No ton Felimented DDII Covered in maiore cell
66   Querus lobata   Valley cosk   No   8.0   0.0											•							·
Security   Company   Com				_														
68   Cuercus lobata   Valley onk   No   70   0.0   0.0   0.0   0.0   0.0   0.0   0.0   14.0   Horttage Tree   No Impact   10   18   Fair   F			•	_								•						No tag. Estimated DBH. Covered in polson oak.
Section   Control State   Valley oak   Yes   6,0   4,0   4,0   0,0   0,0   1,15   Hertinge Tree   No Impact   20   30   Fair   Fair   Good   Fair   Fair   Good   Fair   Fair   Good   Fair				_							•							
To											•							
Valley oak			, ,															
Valley oak			•	_														
Valley oak														35				
The contract   Valley cask													•	15				
The control of the																		No tag. Estimated DBH. Covered in poison oak.
The contract bothst											•			25				
				_								•		12				No tag. Estimated DBH. Covered in poison oak.
78				_								·						
				_														
80   Quercus lobata   Valley oak   No   6.0   0.0			,															No tag. Estimated DBH. Covered in poison oak.
81				_														
82         Quercus lobata         Valley oak         No         10.0         0.0         0.0         10.0         10.0         Heritage Tree         No Impact         16         28         Fair         Fair         Fair         Supressed.           83         Quercus lobata         Valley oak         No         9.0         0.0         0.0         0.0         0.0         18.6         Heritage Tree         No Impact         15         55         Fair         Fair         No tag. Estimated DBH. Covered in poison oak.           84         Quercus lobata         Valley oak         No         9.0         0.0				_														
83         Quercus lobata         Valley oak         Yes         13.0         5.6         0.0         0.0         0.0         18.6         Heritage Tree         Root Zone         25         25         Fair         Fair         No tag. Estimated DBH. Covered in poison oak.           84         Quercus lobata         Valley oak         No         9.0         0.0         0.0         0.0         0.0         9.0         Heritage Tree         No Impact         14         25         Good         Good         Good           86         Quercus lobata         Valley oak         Yes         5.5         5.5         0.0         0.0         0.0         1.0         No Impact         8         30         Fair         Fair         Fair           87         Quercus lobata         Valley oak         Yes         14.2         12.0         0.0         0.0         26.2         Heritage Tree         No Impact         25         30         Good         Good           88         Quercus lobata         Valley oak         No         11.1         0.0         0.0         0.0         11.1         Heritage Tree         No Impact         15         35         Fair         Fair         Fair           89         Que											•							
84   Quercus lobata   Valley oak   No   9.0   0.0   0.0   0.0   0.0   0.0   9.0   Heritage Tree   No Impact   14   25   Good   Good   Good   Section   Sec											·				Fair			·
S5   Quercus lobata   Valley oak   Yes   5.1   3.6   0.0   0.0   0.0   0.0   8.7   Heritage Tree   No Impact   6   25   Good   Good   Fair				Yes		5.6			0.0			Root Zone						No tag. Estimated DBH. Covered in poison oak.
Second   S		· ·											14					
87         Quercus lobata         Valley oak         Yes         14.2         12.0         0.0         0.0         26.2         Heritage Tree         No Impact         25         30         Good         Good         Good           88         Quercus lobata         Valley oak         No         11.1         0.0         0.0         0.0         11.1         Heritage Tree         No Impact         15         35         Fair         Fair         Fair         Fair         Fair         Fair         Fair         Fair         Minor decay/dieback.           89         Quercus lobata         Valley oak         No         6.1         0.0         0.0         0.0         0.0         6.1         Heritage Tree         No Impact         10         25         Fair         Suprecus lobata         Valley oak												· '	6					
88         Quercus lobata         Valley oak         No         11.1         0.0         0.0         0.0         0.0         11.1         Heritage Tree         No Impact         15         35         Fair         Fair         Fair         Fair           89         Quercus lobata         Valley oak         No         6.1         0.0         0.0         0.0         0.0         0.0         0.0         11.1         7.5         6.0         0.0 <t< td=""><td></td><td></td><td></td><td></td><td></td><td></td><td></td><td></td><td></td><td></td><td></td><td>· '</td><td>_</td><td></td><td></td><td></td><td></td><td></td></t<>												· '	_					
89         Quercus lobata         Valley oak         Yes         11.1         7.5         6.0         0.0         0.0         24.6         Heritage Tree         No Impact         20         30         Fair         Fair         Fair         Fair         Fair         Fair         Minor decay/dieback.           90         Quercus lobata         Valley oak         No         6.1         0.0         0.0         0.0         0.0         14.0         Heritage Tree         No Impact         25         25         Fair         Minor decay/dieback.           92         Quercus lobata         Valley oak         No         7.8         0.0         0.0         0.0		Quercus lobata		Yes		12.0					Heritage Tree	No Impact		30				
90												· · · · · · · · · · · · · · · · · · ·						
91				Yes							,	•						Minor decay/dieback.
92         Quercus lobata         Valley oak         No         7.8         0.0         0.0         0.0         7.8         Heritage Tree         No Impact         8         40         Fair         Fair         Supressed.           93         Quercus lobata         Valley oak         Yes         11.0         9.0         8.5         0.0         0.0         28.5         Heritage Tree         No Impact         20         35         Good         Good         Good           94         Quercus lobata         Valley oak         No         6.0         0.0         0.0         0.0         6.0         Heritage Tree         No Impact         8         25         Fair         Fair         Fair           96         Quercus lobata         Valley oak         No         6.0         0.0         0.0         6.0         Heritage Tree         No Impact         8         25         Fair         Fair         Fair           97         Quercus lobata         Valley oak         No         7.5         0.0         0.0         0.0         7.5         Heritage Tree         No Impact         8         30         Fair         Fair         Fair           98         Quercus lobata         Valley oak <t< td=""><td></td><td>Quercus lobata</td><td></td><td>No</td><td></td><td>0.0</td><td></td><td></td><td></td><td></td><td>Heritage Tree</td><td></td><td></td><td>25</td><td></td><td></td><td></td><td></td></t<>		Quercus lobata		No		0.0					Heritage Tree			25				
93         Quercus lobata         Valley oak         Yes         11.0         9.0         8.5         0.0         0.0         28.5         Heritage Tree         No Impact         20         35         Good         Good         Good           94         Quercus lobata         Valley oak         No         6.0         0.0         0.0         0.0         6.0         Heritage Tree         No Impact         8         25         Fair         Fair         Fair           95         Quercus lobata         Valley oak         No         6.0         0.0         0.0         0.0         6.0         Heritage Tree         No Impact         5         20         Fair         Fair         Fair           96         Quercus lobata         Valley oak         No         6.0         0.0         0.0         6.0         Heritage Tree         No Impact         8         25         Fair         Fair         Fair           97         Quercus lobata         Valley oak         No         7.5         0.0         0.0         0.0         7.5         Heritage Tree         No Impact         8         30         Fair         Fair         Fair           98         Quercus lobata         Valley oak         No </td <td></td> <td>Quercus lobata</td> <td></td> <td></td> <td></td> <td>0.0</td> <td></td> <td></td> <td></td> <td></td> <td>•</td> <td></td> <td>25</td> <td>25</td> <td></td> <td></td> <td></td> <td>Minor decay/dieback. Epicormic sprouts.</td>		Quercus lobata				0.0					•		25	25				Minor decay/dieback. Epicormic sprouts.
94         Quercus lobata         Valley oak         No         6.0         0.0         0.0         0.0         6.0         Heritage Tree         No Impact         8         25         Fair         Fair         Fair           95         Quercus lobata         Valley oak         Yes         4.0         2.0         0.0         0.0         0.0         Heritage Tree         No Impact         5         20         Fair         Fair         Fair           96         Quercus lobata         Valley oak         No         6.0         0.0         0.0         0.0         6.0         Heritage Tree         No Impact         8         25         Fair         Fair         Fair           97         Quercus lobata         Valley oak         No         7.5         0.0         0.0         0.0         7.5         Heritage Tree         No Impact         8         30         Fair         Fair         Fair           98         Quercus lobata         Valley oak         No         7.1         0.0         0.0         0.0         7.1         Heritage Tree         No Impact         8         30         Fair         Fair         Fair           99         Quercus lobata         Valley oak         No		Quercus lobata	Valley oak	No	7.8	0.0					Heritage Tree	No Impact	8	40	Fair	Fair	Fair	Supressed.
95         Quercus lobata         Valley oak         Yes         4.0         2.0         0.0         0.0         6.0         Heritage Tree         No Impact         5         20         Fair         Fair         Fair           96         Quercus lobata         Valley oak         No         6.0         0.0         0.0         0.0         0.0         Heritage Tree         No Impact         8         25         Fair         Fair         Fair           97         Quercus lobata         Valley oak         No         7.5         0.0         0.0         0.0         7.5         Heritage Tree         Root Zone         8         30         Fair         Fair         Fair           98         Quercus lobata         Valley oak         No         7.1         0.0         0.0         0.0         7.1         Heritage Tree         No Impact         8         30         Fair         Fair         Fair           99         Quercus lobata         Valley oak         No         6.1         0.0         0.0         0.0         0.0         0.0         0.0         0.0         Fair         Fair         Fair           99         Quercus lobata         Valley oak         No         6.1	93	Quercus lobata	Valley oak	Yes		9.0	8.5	0.0	0.0	28.5	Heritage Tree	No Impact	20	35			Good	
96         Quercus lobata         Valley oak         No         6.0         0.0         0.0         0.0         0.0         6.0         Heritage Tree         No Impact         8         25         Fair         Fair         Fair           97         Quercus lobata         Valley oak         No         7.5         0.0         0.0         0.0         0.0         7.5         Heritage Tree         Root Zone         8         30         Fair         Fair         Fair           98         Quercus lobata         Valley oak         No         7.1         0.0         0.0         0.0         7.1         Heritage Tree         No Impact         8         30         Fair         Fair         Fair           99         Quercus lobata         Valley oak         No         6.1         0.0         0.0         0.0         6.1         Heritage Tree         No Impact         8         25         Fair         Fair	94	Quercus lobata	Valley oak		6.0	0.0	0.0				Heritage Tree	No Impact	8	25				
97         Quercus lobata         Valley oak         No         7.5         0.0         0.0         0.0         0.0         7.5         Heritage Tree         Root Zone         8         30         Fair         Fair         Fair           98         Quercus lobata         Valley oak         No         7.1         0.0         0.0         0.0         0.0         7.1         Heritage Tree         No Impact         8         30         Fair         Fair         Fair           99         Quercus lobata         Valley oak         No         6.1         0.0         0.0         0.0         6.1         Heritage Tree         No Impact         8         25         Fair         Fair         Fair	95	Quercus lobata	Valley oak	Yes	4.0	2.0	0.0		0.0	6.0	Heritage Tree	No Impact	5	20	Fair	Fair	Fair	
98         Quercus lobata         Valley oak         No         7.1         0.0         0.0         0.0         0.0         7.1         Heritage Tree         No Impact         8         30         Fair         Fair         Fair           99         Quercus lobata         Valley oak         No         6.1         0.0         0.0         0.0         6.1         Heritage Tree         No Impact         8         25         Fair         Fair         Fair	96	Quercus lobata	Valley oak	No		0.0	0.0	0.0	0.0	6.0	Heritage Tree	No Impact	8	25	Fair	Fair	Fair	
99 Quercus lobata Valley oak No 6.1 0.0 0.0 0.0 0.0 6.1 Heritage Tree No Impact 8 25 Fair Fair	97	Quercus lobata	Valley oak	No	7.5	0.0	0.0	0.0	0.0	7.5	Heritage Tree	Root Zone	8	30	Fair	Fair	Fair	
	98	Quercus lobata	Valley oak	No	7.1	0.0	0.0	0.0	0.0	7.1	Heritage Tree	No Impact	8	30	Fair	Fair	Fair	
	99	Quercus lobata	Valley oak	No	6.1	0.0	0.0	0.0	0.0	6.1	Heritage Tree	No Impact	8	25	Fair	Fair	Fair	_
	100	Quercus lobata	Valley oak	No	7.1	0.0	0.0	0.0	0.0	7.1	Heritage Tree	No Impact	15	25	Fair	Fair	Fair	



Tag   December   Common Name   Month   Month   Start   Start																		ENVIRONMENTAL CONSULTANTS
Part   Association   Associa	Tag ID	Species	Common Name		DBH 1	DRH 2	DBH 3	DBH 4	DBH 5		Ordinance Status	Potential Impact	-	_	Condition	Health	Structure	Comment
100   Outputs storate   Valley one   No   6.5   0.0																		Confinent
105   Outcome inforting   Valley cust   No   70   0.				_														Supressed
Our Control Enterly   Valley cask   No   101   0,0																1		Supresseu.
			,															Current
107   Quercus clothest			•															
107   Querea Gobata   Veloy viak   No   16.5   0.0   0.0   0.0   0.0   16.5   Heritage Free   No Impact   35   55   Good   Good   Fair   108   Querea Gobata   Veloy viak   No   10.0   0.0   0.0   0.0   0.0   18.0   Heritage Free   No Impact   18   32   Good   Good   Fair   Good																		
108   Querna Robate   Valley calk No		· ·																Supressed.
100   Querous labelat																		
111   Querous babeta   Valley cask   No   7.5   0.0   0.0   0.0   0.0   0.0   0.5   No   No   No   No   No   No   No   N				_														
111			•	-														
113				-														'
111   Outcrus lobata												·						Supressed.
115   Ouercus loberta				_		0.0												
115   Cuercus lobata   Valley coak   No   15.0   0.0		Quercus lobata	Valley oak			0.0			0.0		Heritage Tree	No Impact			Good			
116   Cuercus lobate   Valley oak   No   8.0   0.0		Quercus lobata		_		0.0						No Impact						·
116		Quercus lobata	Valley oak	No		0.0					Heritage Tree	No Impact		33				·
118		Quercus lobata	Valley oak	No		0.0					Heritage Tree	No Impact	30	45				No tag. Estimated DBH. Covered in poison oak.
119	117	Quercus lobata	Valley oak	No	14.0	0.0	0.0	0.0	0.0	14.0	Heritage Tree	No Impact	18	30	Good	Fair	Fair	
120	118	Quercus lobata	Valley oak	No	19.6	0.0	0.0	0.0	0.0	19.6	Heritage Tree	No Impact	30	45	Good	Good	Fair	
121   Quercus fobate   Valley oak   No   20.0   0.0	119	Quercus lobata	Valley oak	No	16.9	0.0	0.0	0.0	0.0	16.9	Heritage Tree	No Impact	30	35	Good	Good	Fair	
122   Quercus lobata   Valley oak   No   18.5   0.0   0.0   0.0   0.0   0.5   0.5   Heritage Tree   No Impact   10   15   Fair   Fair   Fair   Fair   124   Quercus lobata   Valley oak   Ves   3.0   2.0   2.5   1.0   0.0   8.5   Heritage Tree   No Impact   3.0   5.0   Good   Good   Fair   Fair	120	Quercus lobata	Valley oak	Yes	9.5	8.5	0.0	0.0	0.0	18.0	Heritage Tree	No Impact	15	30	Good	Fair	Fair	
123   Quercus lobate   Valley oak   Ves   3.0   4.0   2.5   0.0   0.0   9.5   Horitage Tree   No Impact   10   15   Fair   Fair   Fair   Fair   Fair   124   Quercus lobate   Valley oak   No   1.7   3   0.0   0.0   0.0   0.0   17.3   Heritage Tree   No Impact   6   12   Fair   Fai	121	Quercus lobata	Valley oak	No	20.0	0.0	0.0	0.0	0.0	20.0	Heritage Tree	No Impact	30	35	Good	Good	Fair	No tag. Estimated DBH. Covered in poison oak.
124   Quercus lobate   Valley oak   Valley	122	Quercus lobata	Valley oak	No	18.5	0.0	0.0	0.0	0.0	18.5	Heritage Tree	No Impact	30	50	Good	Fair	Fair	
125   Quercus lobata   Valley oak   Valley	123	Quercus lobata	Valley oak	Yes	3.0	4.0	2.5	0.0	0.0	9.5	Heritage Tree	No Impact	10	15	Fair	Fair	Fair	
126   Quercus lobata   Valley oak   Valley	124	Quercus lobata	Valley oak	Yes	3.0	2.0	2.5	1.0	0.0	8.5	Heritage Tree	No Impact	6	12	Fair	Fair	Fair	
127   Quercus lobata   Valley oak   No   16.5   0.0   0.0   0.0   0.0   0.0   16.5   Heritage Tree   No Impact   20   42   Good   Good   Fair	125	Quercus lobata	Valley oak	No	17.3	0.0	0.0	0.0	0.0	17.3	Heritage Tree	No Impact	32	50	Good	Good	Fair	
128	126	Quercus lobata	Valley oak	Yes	4.0	3.2	3.5	3.0	2.0	15.7	Heritage Tree	No Impact	10	18	Fair	Fair	Good	
129	127	Quercus lobata	Valley oak	No	16.5	0.0	0.0	0.0	0.0	16.5	Heritage Tree	No Impact	20	42	Good	Good	Fair	
130   Quercus lobata   Valley oak   No   18.5   0.0   0.0   0.0   0.0   18.5   Heritage Tree   No Impact   35   45   Good   Fair   Fair   Poor growth form; lean. Supressed.	128	Quercus lobata	Valley oak	No	13.9	0.0	0.0	0.0	0.0	13.9	Heritage Tree	No Impact	20	37	Good	Good	Fair	
131   Quercus lobata   Valley oak   No   18.6   0.0	129	Quercus lobata	Valley oak	No	29.0	0.0	0.0	0.0	0.0	29.0	Heritage Tree	No Impact	25	60	Good	Good	Good	
132   Quercus lobata   Valley oak   No   32.0   0.0   0.0   0.0   0.0   0.0   0.0   32.0   Heritage Tree   No Impact   40   48   Good   Fair   Fair   No tag. Estimated DBH. Covered in poison oak.	130	Quercus lobata	Valley oak	No	18.5	0.0	0.0	0.0	0.0	18.5	Heritage Tree	No Impact	35	45	Good	Fair	Fair	Poor growth form; lean. Supressed.
132   Quercus lobata   Valley oak   No   32.0   0.0   0.0   0.0   0.0   0.0   32.0   Heritage Tree   No Impact   35   68   Good   Fair   Fair   Fair   No tag. Estimated DBH. Covered in poison oak.	131	Quercus lobata	Valley oak	No	18.6	0.0	0.0	0.0	0.0	18.6		Removal	35	25	Fair	Fair	Fair	Poor growth form; lean. Supressed.
133   Quercus lobata   Valley oak   Valley	132		Valley oak	No	32.0	0.0	0.0	0.0	0.0	32.0	Heritage Tree	No Impact	35	68	Good	Fair	Fair	
134   Quercus lobata   Valley oak   Ves   20.0   9.0   0.0   0.0   0.0   29.0   Heritage Tree   No Impact   40   60   Good   Fair   Fair   No tag. Estimated DBH. Covered in poison oak.   135   Aesculus californica   California buckeye   Yes   7.5   15.0   5.0   0.0				No	17.5	0.0		0.0	0.0	17.5	Heritage Tree	No Impact	40	48	Good	Fair	Fair	No tag. Estimated DBH. Covered in poison oak.
135   Aesculus californica   California buckeye   Yes   7.5   15.0   5.0   0.0   0.0   27.5   Heritage Tree   No Impact   18   35   Good   Good   Fair				Yes		9.0			0.0		Heritage Tree		40	60			Fair	·
136   Quercus lobata   Valley oak   Valley	135	Aesculus californica	California buckeye	Yes	7.5	15.0	5.0	0.0	0.0	27.5	Heritage Tree	No Impact	18	35	Good	Good	Fair	
137   Quercus lobata   Valley oak   Valley	136	Quercus lobata	Valley oak	No	34.0	0.0	0.0	0.0	0.0	34.0	Heritage Tree	No Impact	30	50	Good	Good	Fair	
139   Quercus lobata   Valley oak   Ves   5.5   2.0   0.0   0.0   0.0   0.0   7.5   Heritage Tree   No Impact   7   20   Fair   Fair	137	Quercus lobata	Valley oak	No	11.7	0.0	0.0	0.0	0.0	11.7	Heritage Tree	No Impact	25	50	Good	Good	Fair	
140   Quercus lobata   Valley oak   No   18.0   0.0   0.0   0.0   0.0   0.0   0.0   0.0   18.0   Heritage Tree   No Impact   20   48   Good   Good   Fair   Fair   No tag. Estimated DBH. Covered in poison oak.	138	Quercus lobata	Valley oak	Yes	10.0	12.2	0.0	0.0	0.0	22.2	Heritage Tree	No Impact	20	38	Good	Fair	Fair	
140   Quercus lobata   Valley oak   No   18.0   0.0   0.0   0.0   0.0   0.0   0.0   0.0   18.0   Heritage Tree   No Impact   20   48   Good   Good   Fair   Fair   No tag. Estimated DBH. Covered in poison oak.	139	Quercus lobata	Valley oak	Yes	5.5	2.0	0.0	0.0	0.0	7.5	Heritage Tree	No Impact	7	20	Fair	Fair	Fair	
141         Quercus lobata         Valley oak         No         24.0         0.0         0.0         0.0         0.0         24.0         Heritage Tree         No Impact         40         50         Good         Fair         Fair         No tag. Estimated DBH. Covered in poison oak.           142         Quercus lobata         Valley oak         No         11.6         0.0         0.0         0.0         11.6         Heritage Tree         No Impact         20         45         Good         Fair         Fair         Supressed.           143         Quercus lobata         Valley oak         No         27.0         0.0         0.0         27.0         Heritage Tree         No Impact         30         50         Good         Fair         Fair         Supressed.           144         Quercus lobata         Valley oak         No         10.0         0.0         0.0         10.0         Heritage Tree         No Impact         20         35         Good         Fair         Fair           145         Quercus lobata         Valley oak         No         7.5         0.0         0.0         0.0         7.5         Heritage Tree         No Impact         18         38         Good         Fair         Fair				_							<u> </u>		20					
142         Quercus lobata         Valley oak         No         11.6         0.0         0.0         0.0         0.0         11.6         Heritage Tree         No Impact         20         45         Good         Fair         Fair         Supressed.           143         Quercus lobata         Valley oak         No         27.0         0.0         0.0         27.0         Heritage Tree         No Impact         30         50         Good         Good         Fair         Fair         Supressed.           144         Quercus lobata         Valley oak         No         10.0         0.0         0.0         10.0         Heritage Tree         No Impact         20         35         Good         Fair         Fair           145         Quercus lobata         Valley oak         No         7.5         0.0         0.0         7.5         Heritage Tree         No Impact         18         38         Good         Fair         Fair           146         Quercus lobata         Valley oak         No         6.5         0.0         0.0         0.0         6.5         Heritage Tree         No Impact         15         38         Good         Fair         Fair         Fair           148				No							Heritage Tree	No Impact	40	50			Fair	No tag. Estimated DBH. Covered in poison oak.
143         Quercus lobata         Valley oak         No         27.0         0.0         0.0         0.0         0.0         27.0         Heritage Tree         No Impact         30         50         Good         Good         Fair           144         Quercus lobata         Valley oak         No         10.0         0.0         0.0         10.0         Heritage Tree         No Impact         20         35         Good         Fair         Fair           145         Quercus lobata         Valley oak         No         7.5         0.0         0.0         0.0         7.5         Heritage Tree         No Impact         18         38         Good         Fair         Fair           146         Quercus lobata         Valley oak         No         6.5         0.0         0.0         0.0         6.5         Heritage Tree         No Impact         15         38         Good         Fair         Fair           147         Quercus lobata         Valley oak         No         6.5         0.0         0.0         6.5         Heritage Tree         No Impact         15         35         Fair         Fair         Fair           148         Quercus lobata         Valley oak         No				No														·
144         Quercus lobata         Valley oak         No         10.0         0.0         0.0         0.0         10.0         Heritage Tree         No Impact         20         35         Good         Fair         Fair           145         Quercus lobata         Valley oak         No         7.5         0.0         0.0         0.0         0.0         7.5         Heritage Tree         No Impact         18         38         Good         Fair         Fair           146         Quercus lobata         Valley oak         No         6.5         0.0         0.0         0.0         6.5         Heritage Tree         No Impact         15         38         Good         Fair         Fair           147         Quercus lobata         Valley oak         No         6.5         0.0         0.0         0.0         6.5         Heritage Tree         No Impact         15         35         Fair         Fair         Fair           148         Quercus lobata         Valley oak         No         6.5         0.0         0.0         0.0         6.5         Heritage Tree         No Impact         10         35         Fair         Fair         Fair           149         Quercus lobata         Va				_														
145         Quercus lobata         Valley oak         No         7.5         0.0         0.0         0.0         0.0         7.5         Heritage Tree         No Impact         18         38         Good         Fair         Fair           146         Quercus lobata         Valley oak         No         6.5         0.0         0.0         0.0         0.0         6.5         Heritage Tree         No Impact         15         38         Good         Fair         Fair           147         Quercus lobata         Valley oak         No         6.0         0.0         0.0         0.0         6.0         Heritage Tree         No Impact         15         35         Fair         Fair         Fair           148         Quercus lobata         Valley oak         No         6.5         0.0         0.0         6.5         Heritage Tree         Root Zone         10         35         Fair         Fair         Good           149         Quercus lobata         Valley oak         No         7.5         0.0         0.0         7.5         Heritage Tree         No Impact         10         30         Fair         Fair																		
146         Quercus lobata         Valley oak         No         6.5         0.0         0.0         0.0         0.0         6.5         Heritage Tree         No Impact         15         38         Good         Fair         Fair         Fair           147         Quercus lobata         Valley oak         No         6.0         0.0         0.0         0.0         6.0         Heritage Tree         No Impact         15         35         Fair         Fair         Fair           148         Quercus lobata         Valley oak         No         6.5         0.0         0.0         0.0         6.5         Heritage Tree         Root Zone         10         35         Fair         Fair         Good           149         Quercus lobata         Valley oak         No         7.5         0.0         0.0         0.0         7.5         Heritage Tree         No Impact         10         30         Fair         Fair				_														
147         Quercus lobata         Valley oak         No         6.0         0.0         0.0         0.0         6.0         Heritage Tree         No Impact         15         35         Fair         Fair         Fair           148         Quercus lobata         Valley oak         No         6.5         0.0         0.0         0.0         6.5         Heritage Tree         Root Zone         10         35         Fair         Fair         Good           149         Quercus lobata         Valley oak         No         7.5         0.0         0.0         0.0         7.5         Heritage Tree         No Impact         10         30         Fair         Fair         Fair				No														
148         Quercus lobata         Valley oak         No         6.5         0.0         0.0         0.0         6.5         Heritage Tree         Root Zone         10         35         Fair         Fair         Good           149         Quercus lobata         Valley oak         No         7.5         0.0         0.0         0.0         7.5         Heritage Tree         No Impact         10         30         Fair         Fair         Fair				No														
149 Quercus lobata Valley oak No 7.5 0.0 0.0 0.0 0.0 7.5 Heritage Tree No Impact 10 30 Fair Fair				No								·						
				No		0.0							10					
				No		0.0			0.0				15	30				



	_															_	ENVIRONMENTAL CONSULTANTS
T 15			Multi-	DDU 4		ND. 1 0	DD11 4	DD11 5	Total DBH		<b>.</b>	Dripline	Height	0 1111	ļ.,		
Tag ID	Species	Common Name	stem		DBH_2 [				(inches)	Ordinance Status	Potential Impact	(feet)		Condition		Structure	Comment
151	Quercus lobata	Valley oak	No	7.5	0.0	0.0	0.0		7.5	Heritage Tree	Root Zone	12		Fair	Fair	Fair	
152	Quercus lobata	Valley oak	Yes	7.0	6.0	0.0			13.0	Heritage Tree	No Impact	20		Fair	Fair	Fair	
153	Quercus lobata	Valley oak	No	6.1	0.0	0.0			6.1	Heritage Tree	No Impact	10		Fair	Fair	Fair	
154	Quercus lobata	Valley oak	Yes	8.0	6.0	4.0		0.0	18.0	Heritage Tree	Root Zone	15	25	Fair	Fair	Fair	
155	Quercus lobata	Valley oak	No	6.3	0.0	0.0	0.0	0.0	6.3	Heritage Tree	No Impact	10		Good	Fair	Good	Current
156	Quercus lobata	Valley oak	No	6.5	0.0	0.0	0.0	0.0	6.5	Heritage Tree	No Impact	10		Fair	Good	Fair	Supressed.
157	Quercus lobata	Valley oak	Yes	7.5	5.5	0.0	0.0	0.0	13.0	Heritage Tree	No Impact	20			Fair	Fair	
158	Quercus lobata	Valley oak	Yes	6.5	3.0	8.0		0.0	17.5	Heritage Tree	No Impact	20		Fair	Fair	Fair	
159	Quercus lobata	Valley oak	No	7.0	0.0	0.0	0.0	0.0	7.0	Heritage Tree	No Impact	20		Fair	Fair	Fair	
160	Quercus lobata	Valley oak	No	7.2	0.0	0.0	0.0	0.0	7.2	Heritage Tree	No Impact	20		Fair	Fair	Fair	
161	Quercus lobata	Valley oak	No	7.5	0.0	0.0	0.0	0.0	7.5	Heritage Tree	No Impact	20		Fair	Good	Fair	N / 5 // 1 PPH 0
162	Quercus lobata	Valley oak	Yes	6.0	4.0	6.5		0.0	16.5	Heritage Tree	No Impact	25		Good	Fair	Fair	No tag. Estimated DBH. Covered in poison oak.
163	Quercus lobata	Valley oak	No	6.0	0.0	0.0	0.0	0.0	6.0	Heritage Tree	No Impact	10		Fair	Fair	Fair	No tag. Estimated DBH. Covered in poison oak.
164	Quercus lobata	Valley oak	No	8.0	0.0	0.0	0.0	0.0	8.0	Heritage Tree	No Impact	15		Good	Fair	Fair	No tag. Estimated DBH. Covered in poison oak.
165	Quercus lobata	Valley oak	No	8.2	0.0	0.0		0.0	8.2	Heritage Tree	No Impact	20		Good	Good	Good	No tag. Estimated DBH. Covered in poison oak.
166	Quercus lobata	Valley oak	No	8.7	0.0	0.0		0.0	8.7	Heritage Tree	No Impact	15		Good	Fair	Fair	No tag. Estimated DBH. Covered in poison oak.
167	Quercus lobata	Valley oak	No	8.0	0.0	0.0		0.0	8.0	Heritage Tree	Root Zone	17		Good	Fair	Fair	
168	Quercus lobata	Valley oak	Yes	7.5	6.0	1.0		0.0	16.0	Heritage Tree	No Impact	15		Good	Fair	Fair	
169	Quercus lobata	Valley oak	No	6.0	0.0	0.0	0.0	0.0	6.0	Heritage Tree	No Impact	25		Good	Fair	Fair	
170	Quercus lobata	Valley oak	Yes	10.5	9.0	8.0		4.0	39.5	Heritage Tree	Root Zone	35		Good	Fair	Fair	
171	Quercus lobata	Valley oak	Yes	11.0	6.0	0.0	0.0	0.0	17.0	Heritage Tree	No Impact	20		Good	Fair	Fair	
172	Quercus lobata	Valley oak	No	7.5	0.0	0.0	0.0	0.0	7.5	Heritage Tree	Root Zone	10		Good	Fair	Fair	
173	Quercus lobata	Valley oak	Yes	6.0	4.0	0.0		0.0	10.0	Heritage Tree	No Impact	15		Good	Fair	Fair	
174	Quercus lobata	Valley oak	Yes	8.1	3.2	0.0	0.0	0.0	11.3	Heritage Tree	No Impact	8	30	Good	Fair	Fair	
175	Quercus lobata	Valley oak	No	6.0	0.0	0.0	0.0	0.0	6.0	Heritage Tree	No Impact	12	25	Fair	Fair	Fair	Supressed.
176	Quercus lobata	Valley oak	No	8.3	0.0	0.0	0.0	0.0	8.3	Heritage Tree	No Impact	15		Fair	Fair	Fair	
177	Quercus lobata	Valley oak	No	6.3	0.0	0.0	0.0	0.0	6.3	Heritage Tree	Root Zone	15	30	Fair	Fair	Fair	
178	Quercus lobata	Valley oak	No	7.7	0.0	0.0	0.0	0.0	7.7	Heritage Tree	Root Zone	18	30	Fair	Fair	Fair	No tag. Estimated DBH. Covered in poison oak.
179	Quercus lobata	Valley oak	No	8.0	0.0	0.0	0.0	0.0	8.0	Heritage Tree	No Impact	15	35	Fair	Fair	Fair	
180	Quercus lobata	Valley oak	No	6.3	0.0	0.0	0.0	0.0	6.3	Heritage Tree	No Impact	20	35	Fair	Fair	Fair	
181	Quercus lobata	Valley oak	No	6.8	0.0	0.0	0.0	0.0	6.8	Heritage Tree	No Impact	10	35	Fair	Fair	Fair	
182	Quercus lobata	Valley oak	No	10.4	0.0	0.0	0.0	0.0	10.4	Heritage Tree	No Impact	20	40	Good	Fair	Fair	
183	Quercus lobata	Valley oak	Yes	8.2	9.0	0.0	0.0	0.0	17.2	Heritage Tree	No Impact	18	38	Good	Fair	Good	
184	Quercus lobata	Valley oak	No	7.5	0.0	0.0	0.0	0.0	7.5	Heritage Tree	No Impact	20	30	Fair	Fair	Fair	No tag. Estimated DBH. Covered in poison oak.
185	Quercus lobata	Valley oak	Yes	10.0	8.5	0.0			18.5	Heritage Tree	No Impact	20	30		Fair	Fair	
186	Quercus lobata	Valley oak	No	20.0	0.0	0.0			20.0	Heritage Tree	No Impact	25			Fair	Good	No tag. Estimated DBH. Covered in poison oak.
187	Quercus lobata	Valley oak	No	9.1	0.0	0.0			9.1	Heritage Tree	No Impact	20			Fair	Fair	Poor growth form; lean. Supressed.
188	Quercus lobata	Valley oak	No	6.1	0.0	0.0			6.1	Heritage Tree	No Impact	8	28	Good	Fair	Fair	
189	Quercus lobata	Valley oak	Yes	26.0	21.0	0.0			47.0	Heritage Tree	No Impact	30	50	Good	Good	Fair	
190	Quercus lobata	Valley oak	No	10.2	0.0	0.0	0.0	0.0	10.2	Heritage Tree	No Impact	20	30	Good	Fair	Fair	
191	Quercus lobata	Valley oak	No	8.0	0.0	0.0	0.0	0.0	8.0	Heritage Tree	No Impact	15	30	Good	Fair	Fair	
192	Quercus lobata	Valley oak	No	8.9	0.0	0.0	0.0	0.0	8.9	Heritage Tree	No Impact	18	18	Good	Fair	Fair	
193	Quercus lobata	Valley oak	No	6.1	0.0	0.0			6.1	Heritage Tree	No Impact	15		Good	Fair	Fair	
194	Quercus lobata	Valley oak	No	7.1	0.0	0.0			7.1	Heritage Tree	No Impact	20	32	Fair	Fair	Fair	
195	Quercus lobata	Valley oak	No	7.6	0.0	0.0			7.6	Heritage Tree	No Impact	15		Good	Fair	Fair	
196	Quercus lobata	Valley oak	No	6.7	0.0	0.0			6.7	Heritage Tree	No Impact	15		Good	Fair	Fair	
197	Quercus lobata	Valley oak	No	7.3	0.0	0.0			7.3	Heritage Tree	No Impact	18		Fair	Fair	Fair	
198	Quercus lobata	Valley oak	No	7.0	0.0	0.0			7.0	Heritage Tree	No Impact	18		Good	Fair	Fair	
199	Quercus lobata	Valley oak	No	6.4	0.0	0.0	0.0		6.4	Heritage Tree	No Impact	20		Good	Fair	Fair	
200	Quercus lobata	Valley oak	No	6.0	0.0	0.0				Heritage Tree	No Impact	15		Fair	Fair	Fair	Poor growth form; lean. Supressed.
											· · ·						



Tag ID Species Common Name stem DBH_1 DBH_2 DBH_3 DBH_4 DBH_5 (inches) Ordinance Status Potential Impact (feet) (feet) (feet)  201 Quercus lobata Valley oak No 7.1 0.0 0.0 0.0 0.0 7.1 Heritage Tree No Impact 13 30  202 Quercus lobata Valley oak No 7.1 0.0 0.0 0.0 0.0 7.1 Heritage Tree No Impact 8 25  203 Quercus lobata Valley oak No 7.1 0.0 0.0 0.0 0.0 7.1 Heritage Tree No Impact 12 25  204 Quercus lobata Valley oak Yes 13.0 13.0 0.0 0.0 0.0 0.0 10.0 Heritage Tree No Impact 25 45	et) Cond 0 Fair 5 Fair 5 Fair	r Fa	ealth Structu	re Comment
201         Quercus lobata         Valley oak         No         7.1         0.0         0.0         0.0         7.1         Heritage Tree         No Impact         13         3           202         Quercus lobata         Valley oak         No         7.1         0.0         0.0         0.0         7.1         Heritage Tree         No Impact         8         2           203         Quercus lobata         Valley oak         No         7.1         0.0         0.0         0.0         7.1         Heritage Tree         No Impact         12         2	0 Fair 5 Fair 5 Fair	r Fa		re Comment
202         Quercus lobata         Valley oak         No         7.1         0.0         0.0         0.0         0.0         7.1         Heritage Tree         No Impact         8         2           203         Quercus lobata         Valley oak         No         7.1         0.0         0.0         0.0         7.1         Heritage Tree         No Impact         12         2	5 Fair 5 Fair		ıır  Fair	
203         Quercus lobata         Valley oak         No         7.1         0.0         0.0         0.0         7.1         Heritage Tree         No Impact         12         2	5 Fair	r l⊢a	. – .	
I XIIA IQUERCUS IONATA IVAIIEV OAK IYES I 13 III 13 III IIIII IIII 136 III HERITAGE IREE I NICIMPACT I 25 I 7				
			ood Good	
205				
206         Quercus lobata         Valley oak         Yes         10.0         9.9         0.0         0.0         19.9         Heritage Tree         No Impact         20         33			ood Good	
207         Quercus lobata         Valley oak         No         21.2         0.0         0.0         0.0         21.2         Heritage Tree         No Impact         30         30				Dominant.
208         Quercus lobata         Valley oak         No         14.0         0.0         0.0         0.0         14.0         Heritage Tree         No Impact         15         33				
209         Quercus agrifolia         coast live oak         No         18.5         0.0         0.0         0.0         18.5         Heritage Tree         No Impact         25         26				Poor growth form; lean. Supressed.
210         Quercus lobata         Valley oak         No         16.0         0.0         0.0         0.0         16.0         Heritage Tree         No Impact         30         30			ood Good	Dominant.
211         Quercus lobata         Valley oak         No         6.0         0.0         0.0         0.0         6.0         Heritage Tree         No Impact         6         2				Supressed.
212         Quercus lobata         Valley oak         No         19.0         0.0         0.0         0.0         19.0         Heritage Tree         No Impact         30         30				
213         Quercus lobata         Valley oak         No         7.5         0.0         0.0         0.0         7.5         Heritage Tree         No Impact         15         15				Supressed.
214         Quercus lobata         Valley oak         No         7.3         0.0         0.0         0.0         7.3         Heritage Tree         No Impact         15         3				Supressed.
215         Quercus lobata         Valley oak         No         12.0         0.0         0.0         0.0         12.0         Heritage Tree         No Impact         12         3				Mechanical injury.
216         Quercus lobata         Valley oak         No         6.5         0.0         0.0         0.0         6.5         Heritage Tree         No Impact         8         2				
217         Quercus lobata         Valley oak         No         11.0         0.0         0.0         0.0         11.0         Heritage Tree         No Impact         10         3				Supressed.
218         Quercus lobata         Valley oak         No         13.0         0.0         0.0         0.0         13.0         Heritage Tree         No Impact         15         38				
219         Quercus lobata         Valley oak         No         10.0         0.0         0.0         0.0         10.0         Heritage Tree         No Impact         15         3				
220         Quercus lobata         Valley oak         No         8.0         0.0         0.0         0.0         8.0         Heritage Tree         No Impact         15         29				
221         Quercus lobata         Valley oak         Yes         5.5         5.0         0.0         0.0         0.0         10.5         Heritage Tree         No Impact         9         18				
222         Quercus lobata         Valley oak         No         7.5         0.0         0.0         0.0         7.5         Heritage Tree         No Impact         9         30	0 Fair	r Fa	ir Fair	Supressed.
223         Quercus lobata         Valley oak         No         38.0         0.0         0.0         0.0         38.0         Heritage Tree         No Impact         30         48	5 Fair	r Fa	ir Fair	Minor decay/dieback.
224         Quercus lobata         Valley oak         No         17.0         0.0         0.0         0.0         17.0         Heritage Tree         No Impact         25         35	5 Fair	r Fa	ir Fair	
225         Quercus lobata         Valley oak         Yes         10.0         9.0         0.0         0.0         19.0         Heritage Tree         No Impact         15         30	0 Good	od Go	ood Good	
226         Quercus lobata         Valley oak         No         9.0         0.0         0.0         0.0         9.0         Heritage Tree         No Impact         10         22	2 Fair			No tag. Estimated DBH. Covered in poison oak.
231 <i>Quercus lobata</i> Valley oak No 36.0 0.0 0.0 0.0 0.0 36.0 Heritage Tree No Impact 30 31	0 Good	od Fa	ir Fair	
232 <i>Quercus lobata</i> Valley oak No 10.0 0.0 0.0 0.0 0.0 10.0 Heritage Tree No Impact 12 3	0 Good	od Fa	ir Fair	
233 <i>Quercus lobata</i> Valley oak No 6.0 0.0 0.0 0.0 0.0 6.0 Heritage Tree No Impact 4 1	6 Fair			
234         Quercus lobata         Valley oak         No         14.0         0.0         0.0         0.0         14.0         Heritage Tree         No Impact         8         38	5 Good			
235 <i>Quercus lobata</i> Valley oak No 9.0 0.0 0.0 0.0 0.0 9.0 Heritage Tree No Impact 9 3.0	5 Good	od Fa	ir Fair	
236         Quercus lobata         Valley oak         No         6.2         0.0         0.0         0.0         6.2         Heritage Tree         No Impact         7         23	2 Fair	r Fa	ir Fair	
237         Quercus lobata         Valley oak         No         6.5         0.0         0.0         0.0         6.5         Heritage Tree         No Impact         10         2	5 Fair	r Fa	ir Fair	
238 <i>Quercus lobata</i> Valley oak No 7.5 0.0 0.0 0.0 0.0 7.5 Heritage Tree No Impact 14 29	5 Fair	r Fa	ir Fair	No tag. Estimated DBH. Covered in poison oak.
239         Quercus lobata         Valley oak         No         9.0         0.0         0.0         0.0         9.0         Heritage Tree         No Impact         7         38	5 Fair	r Fa	ir Fair	No tag. Estimated DBH. Covered in poison oak.
240         Quercus lobata         Valley oak         No         6.5         0.0         0.0         0.0         6.5         Heritage Tree         No Impact         8         2				
241         Quercus lobata         Valley oak         No         7.5         0.0         0.0         0.0         7.5         Heritage Tree         No Impact         12         2	0 Fair			
242         Quercus lobata         Valley oak         No         6.5         0.0         0.0         0.0         6.5         Heritage Tree         No Impact         12         23	8 Fair			No tag. Estimated DBH. Covered in poison oak.
243         Quercus lobata         Valley oak         Yes         5.1         5.1         0.0         0.0         0.0         10.2         Heritage Tree         No Impact         8         2	8 Fair			
244         Quercus lobata         Valley oak         No         6.5         0.0         0.0         0.0         6.5         Heritage Tree         No Impact         12         2	5 Fair	r Fa	ir Fair	
245 <i>Quercus lobata</i> Valley oak No 6.0 0.0 0.0 0.0 6.0 Heritage Tree No Impact 6 2:	2 Fair	r Fa	ir Fair	No tag. Estimated DBH. Covered in poison oak.
246         Quercus lobata         Valley oak         No         8.6         0.0         0.0         0.0         8.6         Heritage Tree         No Impact         10         28	5 Fair	r Fa	ir Fair	
247 <i>Quercus lobata</i> Valley oak No 7.5 0.0 0.0 0.0 8.0 15.5 Heritage Tree No Impact 5 18	8 Poor	or Fa	ir Poor	
248 <i>Quercus lobata</i> Valley oak No 7.5 0.0 0.0 0.0 7.5 Heritage Tree No Impact 15 20			ood Good	
249 <i>Quercus lobata</i> Valley oak No 6.8 0.0 0.0 0.0 6.8 Heritage Tree No Impact 8 20				
250 <i>Quercus lobata</i> Valley oak Yes 9.0 6.5 0.0 0.0 15.5 Heritage Tree No Impact 12 20			ood Fair	
251 <i>Quercus lobata</i> Valley oak Yes 8.0 5.9 0.0 0.0 13.9 Heritage Tree No Impact 12 20				
252 <i>Quercus lobata</i> Valley oak No 7.0 0.0 0.0 0.0 7.0 Heritage Tree No Impact 8 2			ood Fair	
253 <i>Quercus lobata</i> Valley oak No 7.5 0.0 0.0 0.0 7.5 Heritage Tree No Impact 8 2			ood Fair	
	5 Fair		ood Fair	



																-	ENVIRONMENTAL CONSULTANTS
			Multi-						Total DBH			Dripline	Height				
Tag ID	Species	Common Name	stem	DBH_1				_	(inches)	Ordinance Status	Potential Impact	(feet)	<del></del>	Condition		Structure	Comment
255	Quercus lobata	Valley oak	No	8.0	0.0	0.0	0.0	0.0	8.0	Heritage Tree	No Impact	/	25	Fair	Fair	Fair	
256	Quercus lobata	Valley oak	No	7.2	0.0	0.0	0.0	0.0	7.2	Heritage Tree	No Impact	8	20	Fair	Fair	Fair	
257	Quercus lobata	Valley oak	Yes	17.0	11.2	0.0	0.0	0.0	28.2	Heritage Tree	No Impact	20	25	Good	Good	Good	
258	Quercus agrifolia	coast live oak	No	18.0	0.0	0.0	0.0	0.0	18.0	Heritage Tree	No Impact	16	25	Good	Good	Good	
259	Quercus lobata	Valley oak	Yes	8.3	8.5	0.0	0.0	0.0	16.8	Heritage Tree	No Impact	15	25	Fair	Fair	Fair	
260	Quercus lobata	Valley oak	Yes	10.5	9.6	12.0	8.6	0.0	40.7	Heritage Tree	No Impact	18	25	Good	Fair	Fair	
261	Quercus lobata	Valley oak	Yes	6.5	5.0	0.0	0.0	0.0	11.5	Heritage Tree	No Impact	9	15	Fair	Good	Fair	Supressed.
262	Quercus lobata	Valley oak	No	8.0	0.0	0.0	0.0	0.0	8.0	Heritage Tree	No Impact	10	15	Fair	Fair	Fair	
263	Quercus lobata	Valley oak	No	25.0	0.0	0.0	0.0	0.0	25.0	Heritage Tree	No Impact	18	25	Good	Good	Good	
264	Quercus lobata	Valley oak	Yes	8.5	8.0	0.0	0.0	0.0	16.5	Heritage Tree	No Impact	10	28	Good	Good	Good	
265	Quercus lobata	Valley oak	No	8.2	0.0	0.0	0.0	0.0	8.2	Heritage Tree	No Impact	12	25	Fair	Fair	Fair	
266	Quercus lobata	Valley oak	No	7.5	0.0	0.0	0.0	0.0	7.5	Heritage Tree	No Impact	8	25	Fair	Fair	Fair	
267	Quercus lobata	Valley oak	Yes	7.5	4.0	0.0	0.0	0.0	11.5	Heritage Tree	No Impact	9	35	Fair	Fair	Fair	
268	Quercus lobata	Valley oak	No	6.0	0.0	0.0	0.0	0.0	6.0	Heritage Tree	No Impact	8	30	Fair	Fair	Fair	No tag. Estimated DBH. Covered in poison oak.
269	Quercus lobata	Valley oak	No	7.0	0.0	0.0	0.0	0.0	7.0	Heritage Tree	No Impact	10	30	Fair	Fair	Fair	No tag. Estimated DBH. Covered in poison oak.
270	Quercus lobata	Valley oak	No	6.9	0.0	0.0	0.0	0.0	6.9	Heritage Tree	No Impact	15	25	Fair	Fair	Fair	
271	Quercus lobata	Valley oak	No	11.0	0.0	0.0	0.0	0.0	11.0	Heritage Tree	Root Zone	12	30	Fair	Fair	Fair	
272	Quercus lobata	Valley oak	Yes	13.0	5.0	0.0	0.0	0.0	18.0	Heritage Tree	No Impact	18	30	Fair	Fair	Fair	
273	Quercus lobata	Valley oak	No	6.0	0.0	0.0	0.0	0.0	6.0	Heritage Tree	No Impact	10	30	Fair	Fair	Fair	
274	Quercus lobata	Valley oak	No	11.0	0.0	0.0	0.0	0.0	11.0	Heritage Tree	Root Zone	8	25	Fair	Fair	Fair	No tag. Estimated DBH. Covered in poison oak.
275	Quercus lobata	Valley oak	No	7.0	0.0	0.0	0.0	0.0	7.0	Heritage Tree	No Impact	15	25	Fair	Fair	Fair	No tag. Estimated DBH. Covered in poison oak.
276	Quercus lobata	Valley oak	No	7.1	0.0	0.0	0.0	0.0	7.1	Heritage Tree	No Impact	10	25	Fair	Fair	Fair	
277	Quercus lobata	Valley oak	No	7.0	0.0	0.0	0.0	0.0	7.0	Heritage Tree	No Impact	8	30	Fair	Good	Fair	
278	Quercus lobata	Valley oak	No	6.5	0.0	0.0	0.0	0.0	6.5	Heritage Tree	No Impact	8	22	Fair	Fair	Fair	
279	Quercus lobata	Valley oak	Yes	4.0	5.0	0.0	0.0	0.0	9.0	Heritage Tree	Removal	5	20	Fair	Fair	Fair	
280	Quercus lobata	Valley oak	Yes	5.1	4.0	0.0	0.0	0.0	9.1	Heritage Tree	Root Zone	5	25	Fair	Fair	Fair	
281	Quercus lobata	Valley oak	No	6.5	0.0	0.0	0.0	0.0	6.5	Heritage Tree	No Impact	11	25	Fair	Fair	Fair	
282	Quercus lobata	Valley oak	Yes	6.1	6.1	3.0	0.0	0.0	15.2	Heritage Tree	No Impact	8	25	Fair	Fair	Fair	
283	Quercus lobata	Valley oak	No	6.0	0.0	0.0	0.0	0.0	6.0	Heritage Tree	No Impact	5	25	Fair	Fair	Fair	Supressed.
284	Quercus lobata	Valley oak	No	6.0	0.0	0.0	0.0	0.0	6.0	Heritage Tree	No Impact	6	22	Fair	Fair	Fair	
285	Quercus lobata	Valley oak	Yes	5.1	4.8	0.0	0.0	0.0	9.9	Heritage Tree	No Impact	8	22	Fair	Fair	Fair	
286	Quercus lobata	Valley oak	No	8.0	0.0	0.0	0.0	0.0	8.0	Heritage Tree	No Impact	12	25	Fair	Fair	Fair	
287	Quercus lobata	Valley oak	Yes	7.0	4.0	0.0	0.0	0.0	11.0	Heritage Tree	No Impact	12	22	Good	Fair	Fair	
288	Quercus lobata	Valley oak	No	8.0	0.0	0.0	0.0	0.0	8.0	Heritage Tree	No Impact	8	30	Fair	Good	Fair	
289	Quercus lobata	Valley oak	No	6.2	0.0	0.0	0.0	0.0	6.2	Heritage Tree	No Impact	6	25	Fair	Fair	Fair	
290	Quercus lobata	Valley oak	No	6.5	0.0	0.0	0.0	0.0	6.5	Heritage Tree	No Impact	7	30	Good	Good	Good	
291	Quercus lobata	Valley oak	Yes	10.0	5.0	0.0		0.0	15.0	Heritage Tree	No Impact	8	25	Fair	Fair	Fair	
292	Quercus lobata	Valley oak	No	6.0	0.0	0.0	0.0	0.0	6.0	Heritage Tree	No Impact	5		Fair	Fair	Fair	
293	Quercus lobata	Valley oak	No	6.2	0.0	0.0	0.0	0.0	6.2	Heritage Tree	Root Zone	12	20	Fair	Good	Fair	
294	Quercus lobata	Valley oak	Yes	6.2	6.1	3.0		1.0	17.3	Heritage Tree	No Impact	15	28	Fair	Fair	Fair	
295	Quercus lobata	Valley oak	Yes	11.0	6.5	7.0		0.0	28.5	Heritage Tree	No Impact	18	25	Fair	Good	Fair	
296	Quercus lobata	Valley oak	No	7.0	0.0	0.0	0.0	0.0	7.0	Heritage Tree	No Impact	6	20	Fair	Fair	Fair	
297	Quercus lobata	Valley oak	No	8.0	0.0	0.0	0.0	0.0	8.0	Heritage Tree	No Impact	10	30	Fair	Fair	Fair	
298	Quercus lobata	Valley oak	Yes	5.8	5.8	0.0	0.0	0.0	11.6	Heritage Tree	No Impact	10	30	Fair	Good	Fair	No tag. Estimated DBH. Covered in poison oak.
301	Quercus lobata	Valley oak	No	6.7	0.0	0.0	0.0	0.0	6.7	Heritage Tree	No Impact	15	26	Good	Fair	Fair	5 22.2.2.2
302	Quercus lobata	Valley oak	No	6.0	0.0	0.0	0.0	0.0	6.0	Heritage Tree	No Impact	18	20	Fair	Fair	Fair	
303	Quercus lobata	Valley oak	No	12.5	0.0	0.0	0.0	0.0	12.5	Heritage Tree	No Impact	20		Good	Fair	Fair	
304	Quercus lobata	Valley oak	No	11.2	0.0	0.0	0.0	0.0	11.2	Heritage Tree	No Impact	20	45	Fair	Fair	Fair	
305	Quercus lobata	Valley oak	No	10.8	0.0	0.0	0.0	0.0	10.8	Heritage Tree	No Impact	23	20	Fair	Fair	Poor	Poor growth form; lean. Supressed.
306	Quercus lobata	Valley oak	Yes	8.3	1.2	0.0		0.0		Heritage Tree	No Impact	20		Fair	Fair	Fair	. 23. g. amar form, foarn aupropood.
500	Quoi ouo iobutu	rane, oak	. 00	0.0	1.4	0.0	0.0	0.0	0.0	11011tage 1100	110 Impaot			. w.i	. u.		



																	ENVIRONMENTAL CONSULTANTS
Tag ID	Species	Common Name	Multi- stem	DBH 1	DRH 2	DBH 3	DBH 4	DBH 5	Total DBH (inches)	Ordinance Status	Potential Impact	Dripline (feet)	Height (feet)	Condition	Health	Structure	Comment
307	Quercus lobata	Valley oak	No	28.2	0.0	0.0	0.0	0.0	28.2	Heritage Tree	No Impact	30			Fair	Good	Dominant.
308	Quercus lobata	Valley oak	Yes	8.2	5.4	0.0		0.0	13.6	Heritage Tree	No Impact	20	3		Fair	Fair	Borninant.
309	Quercus lobata	Valley oak	No	6.9	0.0	0.0	0.0	0.0	6.9	Heritage Tree	No Impact	20	30	Fair	Fair	Fair	Mechanical injury. Poor growth form, lean.
310	Quercus lobata	Valley oak	Yes	8.1	16.2	0.0	0.0	0.0	24.3	Heritage Tree	No Impact	25	35	Fair	Fair	Fair	Westianical injury: 1 del growth form, lean.
311	Quercus lobata	Valley oak	No	7.8	0.0	0.0	0.0	0.0	7.8	Heritage Tree	No Impact	18	35	Fair	Fair	Fair	
312	Quercus lobata	Valley oak	No	6.8	0.0	0.0	0.0	0.0	6.8	Heritage Tree	No Impact	10	35		Fair	Fair	Poor growth form; lean. Supressed.
313	Quercus lobata	Valley oak	No	6.1	0.0	0.0	0.0	0.0	6.1	Heritage Tree	No Impact	10	30		Fair	Fair	r cor growth form, found cuprococu.
314	Quercus lobata	Valley oak	No	28.3	0.0	0.0	0.0	0.0	28.3	Heritage Tree	No Impact	25	45		Fair	Fair	
315	Quercus lobata	Valley oak	No	7.0	0.0	0.0	0.0	0.0	7.0	Heritage Tree	No Impact	10	35	Fair	Fair	Fair	
316	Quercus lobata	Valley oak	No	6.6	0.0	0.0	0.0	0.0	6.6	Heritage Tree	No Impact	10	30	Fair	Fair	Fair	
317	Quercus lobata	Valley oak	Yes	7.0	6.5	3.5	0.0	0.0	17.0	Heritage Tree	No Impact	20	35		Fair	Fair	No tag. Estimated DBH. Covered in poison oak.
318	Quercus lobata	Valley oak	No	7.2	0.0	0.0	0.0	0.0	7.2	Heritage Tree	No Impact	20	25	Fair	Fair	Fair	140 tag. Estimated BBH. Govered in poison cak.
319	Quercus lobata	Valley oak	No	6.0	0.0	0.0	0.0	0.0	6.0	Heritage Tree	No Impact	15	30	Fair	Fair	Fair	
320	Quercus lobata	Valley oak	No	6.3	0.0	0.0	0.0	0.0	6.3	Heritage Tree	No Impact	10	35	Fair	Fair	Fair	
321	Quercus lobata	Valley oak	No	6.1	0.0	0.0	0.0	0.0	6.1	Heritage Tree	No Impact	8	30	Fair	Fair	Fair	No tag. Estimated DBH. Covered in poison oak.
322	Quercus lobata	Valley oak	No	8.2	0.0	0.0	0.0	0.0	8.2	Heritage Tree	No Impact	20	35		Fair	Fair	No tag. Estimated DBH. Covered in poison oak.
323	Quercus lobata	Valley oak	Yes	6.8	7.3	0.0	0.0	0.0	14.1	Heritage Tree	No Impact	15	35		Fair	Fair	140 tag. Zotimatou BBH. Govered in peloen care.
324	Quercus lobata	Valley oak	Yes	7.6	7.0	0.0	0.0	0.0	14.6	Heritage Tree	No Impact	10	30	Fair	Fair	Fair	
325	Quercus lobata	Valley oak	No	7.6	0.0	0.0	0.0	0.0	7.6	Heritage Tree	No Impact	15	28	Fair	Fair	Fair	
326	Quercus lobata	Valley oak	Yes	7.3	6.5	0.0	0.0	0.0	13.8	Heritage Tree	No Impact	15	30	Fair	Fair	Fair	
327	Quercus lobata	Valley oak	No	7.3	0.0	0.0	0.0	0.0	7.3	Heritage Tree	No Impact	10	32	Fair	Fair	Fair	
328	Quercus lobata	Valley oak	No	11.0	0.0	0.0	0.0	0.0	11.0	Heritage Tree	No Impact	20	45	Good	Fair	Fair	
329	Quercus lobata	Valley oak	No	6.2	0.0	0.0	0.0	0.0	6.2	Heritage Tree	No Impact	15	30	Fair	Fair	Fair	No tag. Estimated DBH. Covered in poison oak.
330	Quercus lobata	Valley oak	No	7.9	0.0	0.0	0.0	0.0	7.9	Heritage Tree	No Impact	15	38	Fair	Fair	Fair	140 tag. Zotimatou BBH. Govereu in pelech cak.
331	Quercus lobata	Valley oak	No	10.2	0.0	0.0	0.0	0.0	10.2	Heritage Tree	No Impact	20	35	Good	Fair	Fair	
332	Quercus lobata	Valley oak	No	6.1	0.0	0.0	0.0	0.0	6.1	Heritage Tree	No Impact	15	30	Fair	Fair	Fair	
333	Quercus lobata	Valley oak	Yes	7.5	10.2	0.0	0.0	0.0	17.7	Heritage Tree	No Impact	25	35		Fair	Fair	
334	Quercus lobata	Valley oak	No	8.9	0.0	0.0	0.0	0.0	8.9	Heritage Tree	No Impact	20	30	Fair	Fair	Fair	
335	Quercus lobata	Valley oak	No	6.8	0.0	0.0	0.0	0.0	6.8	Heritage Tree	No Impact	10	35	Fair	Fair	Fair	
336	Quercus lobata	Valley oak	Yes	5.5	6.2	6.0	0.0	0.0	17.7	Heritage Tree	No Impact	15	15	Fair	Fair	Fair	
337	Quercus lobata	Valley oak	No	7.7	0.0	0.0	0.0	0.0	7.7	Heritage Tree	No Impact	15	40	Fair	Fair	Fair	No tag. Estimated DBH. Covered in poison oak.
338	Quercus lobata	Valley oak	Yes	6.0	6.4	0.0	0.0	0.0	12.4	Heritage Tree	No Impact	15	45		Fair	Fair	No tag. Estimated DBH. Covered in poison oak.
339	Quercus lobata	Valley oak	No	6.5	0.0	0.0	0.0	0.0	6.5	Heritage Tree	No Impact	15	45	Fair	Fair	Fair	No tag. Estimated DBH. Covered in poison oak.
340	Quercus lobata	Valley oak	No	7.0	0.0	0.0	0.0	0.0	7.0	Heritage Tree	No Impact	15	35		Fair	Fair	
341	Quercus lobata	Valley oak	No	6.3	0.0	0.0		0.0		Heritage Tree	No Impact	15	30		Fair	Fair	
342	Quercus lobata	Valley oak	No	6.1	0.0	0.0		0.0		Heritage Tree	No Impact	10	30		Fair	Fair	
343	Quercus lobata	Valley oak	No	6.4	0.0	0.0		0.0		Heritage Tree	No Impact	10			Fair	Fair	
344	Quercus lobata	Valley oak	No	7.9	0.0	0.0		0.0		Heritage Tree	No Impact	15			Fair	Fair	
345	Quercus lobata	Valley oak	No	7.6	0.0	0.0		0.0	7.6	Heritage Tree	No Impact	15	35	Fair	Fair	Fair	No tag. Estimated DBH. Covered in poison oak.
346	Quercus lobata	Valley oak	Yes	7.8	8.5	4.0		0.0		Heritage Tree	No Impact	20	38	Fair	Fair	Fair	'
347	Quercus lobata	Valley oak	No	6.5	0.0	0.0		0.0	6.5	Heritage Tree	No Impact	10	30		Fair	Fair	
348	Quercus lobata	Valley oak	Yes	8.0	7.2	0.0		0.0		Heritage Tree	No Impact	15	30		Fair	Fair	
349	Quercus lobata	Valley oak	No	6.3	0.0	0.0		0.0		Heritage Tree	No Impact	10	30		Fair	Fair	
350	Quercus lobata	Valley oak	No	7.0	0.0	0.0		0.0		Heritage Tree	No Impact	15	30		Fair	Fair	
351	Quercus lobata	Valley oak	Yes	8.0	7.1	0.0		0.0	15.1	Heritage Tree	No Impact	15	35		Fair	Fair	
352	Quercus lobata	Valley oak	No	7.8	0.0	0.0		0.0	7.8	Heritage Tree	No Impact	15			Fair	Fair	
353	Quercus lobata	Valley oak	No	8.8	0.0	0.0		0.0		Heritage Tree	No Impact	15			Fair	Fair	
354	Quercus lobata	Valley oak	No	9.0	0.0	0.0		0.0		Heritage Tree	No Impact	10			Fair	Fair	
355	Quercus lobata	Valley oak	No	8.8	0.0	0.0		0.0		Heritage Tree	No Impact	15	35		Fair	Fair	
356	Quercus lobata	Valley oak	No	6.6	0.0	0.0		0.0		Heritage Tree	No Impact	8	30		Fair	Fair	


## Appendix A. Roseland Creek Park Heritage Tree Survey, July 2018




			Multi-						Total DBH			Dripline	Height				
Tag ID	Species	Common Name	stem	DBH_1	DBH_2	DBH_3	DBH_4	DBH_5	(inches)	Ordinance Status	Potential Impact	(feet)	(feet)	Condition	Health	Structure	Comment
357	Quercus lobata	Valley oak	No	6.3	0.0	0.0	0.0	0.0	6.3	Heritage Tree	No Impact	10	30	Fair	Fair	Fair	
358	Quercus lobata	Valley oak	No	8.1	0.0	0.0	0.0	0.0	8.1	Heritage Tree	No Impact	20	30	Fair	Fair	Fair	
359	Quercus lobata	Valley oak	No	9.2	0.0	0.0	0.0	0.0	9.2	Heritage Tree	No Impact	10	30	Fair	Fair	Fair	
360	Quercus lobata	Valley oak	No	8.1	0.0	0.0	0.0	0.0	8.1	Heritage Tree	No Impact	20	27	Fair	Fair	Fair	
361	Quercus lobata	Valley oak	Yes	4.5	6.0	0.0	0.0	0.0	10.5	Heritage Tree	No Impact	10	25	Fair	Fair	Fair	

APPENDIX B

TREE SURVEY MAP








### APPENDIX C

REPRESENTATIVE PHOTOGRAPHS





Tree #3. 43.0" DBH valley oak(*Quercus lobata*) in the southern portion of the Study Area adjacent to Roseland Creek.



Tree # 113. 61.5" DBH valley oak(Quercus lobata) in the southeastern portion of the Study Area.





Tree #47. 39.0" DBH valley oak(Quercus lobata) in the southern portion of the Study Area.



Representative photo of tree spacing in northern portion of the Study Area.

